Mental Disorder Prevention on Social Network with Supervised Learning Based Amoeba Optimization

Swati Dubey¹, Dr. Rajesh Kumar Shukla²

¹PG Scholar, ²Professor and Head of Department ^{1,2}Department of CSE, SIRT, Bhopal, Madhya Pradesh, India

How to cite this paper: Swati Dubey | Dr. Rajesh Kumar Shukla "Mental Disorder Prevention on Social Network with Supervised Learning Based Amoeba Optimization" Published in International Journal of Trend in Scientific Research and Development

(ijtsrd), ISSN: 2456-6470, Volume-3 | Issue-4, June 2019, pp.1198-1201, URL: https://www.ijtsrd.c om/papers/ijtsrd25 107.pdf



Copyright © 2019 by author(s) and International Journal of Trend in Scientific Research and Development Journal. This is an Open Access article

distributed under the terms of the Creative Commons



Attribution License (CC BY 4.0) (http://creativecommons.org/licenses/ by/4.0)

I. INTRODUCTION

Expelling gaining from web based systems administration has starting at now pulled in unbelievable excitement for each field. Various standard OSNs, for instance, Face book, Orkut, Twitter, and LinkedIn have ended up being logically predominant. Every social order is using internet organizing extraction. In any case, online life goals give data which are tremendous, uproarious, appropriated and dynamic. From this time forward, data mining methods give investigators the devices expected to separate such broad, complex, and as regularly as conceivable changing internet organizing data. With the monstrous advancement of online life (i.e., reviews, gathering talks, web diaries and casual networks) on the Web, affiliations are dynamically using prevalent evaluations in these media for their essential initiative. Supposition examination or appraisal mining is the computational examination of people's decisions, examinations, tempers, and emotions toward substances, individuals, issues, events, topics and their attributes. The task is in truth testing and basically particularly accommodating. For example, associations constantly need to find open or client sentiments about their things and organizations. Potential customers in like manner need to know the finishes of existing customers beforehand they use an organization or purchase a thing.

ABSTRACT

Informal community clients guess the interpersonal organizations that they use to preserve their protection. Be that as it may, in online interpersonal organizations, protection ruptures are not really. In this proposed, first classifies to secure the buyer that occur in online informal communities. Our proposed methodology depends on specialist based portrayal of an informal organization, where the operators handle clients' seclusion prerequisites by making duties with the framework. The prevailing limit through exchange learning and highlight Convolution Neural Network (CNN) have expected developing significance inside the PC vision network, so creation a progression of noteworthy leaps forward in basic leadership. In like manner it is a significant procedure with the end goal of how to be pertinent CNN to basic leadership for better execution. Or maybe, by and by prescribe an AI framework, to be express, Social Network Mental Disorder Detection (SNMDD), that misuses features isolated from natural association data log record to exactly perceive potential cases of SNMDs. We furthermore misuse multi-source learning in SNMDD and propose another Supervised Learning with Amoeba Optimization (SLAO) to improve the precision. To extend the adaptability of SMM, we further improve the efficiency with execution guarantee.

Research and

Keywords: online social networks, Cyber-Relationship Addiction, Information Overload and Net Compulsion, SNMDs, SLAO

II. LITERATURE REVIEW ion [1] Hong-HanShuai et. al (2017)

The dangerous improvement in omnipresence of individual to individual correspondence prompts the dubious use. An extending number of relational association mental disarranges (SNMDs, for instance, Cyber-Relationship Addiction, Information Overload, and Net Compulsion, have been starting late noted. Appearances of this mental issue are ordinarily observed inactively today, achieving conceded clinical intervention. In this paper, we fight that mining on the web social direct allows to adequately perceiving SNMDs at a starting period. It is attempting to recognize SNMDs in light of the fact that the mental status can't be direct observed from online social development logs. Our technique, new and imaginative to the demonstration of SNMD acknowledgment, does not rely upon self-revealing of those mental components by methods for surveys in Psychology. Or maybe, we propose an AI structure, specifically, Social Network Mental Disorder Detection (SNMDD), that misuses features removed from casual association data to accurately perceive potential cases of SNMDs.

[2] Shilpa Balan et. al, 2017

Data would now have the option to be immediately exchanged in view of web based life. On account of its

International Journal of Trend in Scientific Research and Development (IJTSRD) @ www.ijtsrd.com eISSN: 2456-6470

openness, Twitter has delivered tremendous proportions of data. In this paper, we apply data mining and examination to remove the utilization instances of web based life by autonomous endeavours. The purpose of this paper is to depict with a model how data mining can be associated with online informal communication.

[3] Aradhana et. al, 2017

In this paper we take into careful thought of the thoughts used for algorithmic and data mining Perspective of Online Social Networks (OSNs). Scarcely any such factors consolidate the openness of huge proportion of OSN data, the depiction of OSN data as diagrams, and so on. The particular data mining methodologies and Limitation looked by this framework are inspected along these lines, this paper gives an idea in regards to the key topics of using Data mining in OSNs which will help the examiners with tackling those issues that still exist in mining OSNs. New strategy is introduced for mining electronic life.

[4] Fernando et. al, 2014

Informal people group empower customers to cooperate with others. People of similar establishments and interests meet and take an interest using these relational associations, enabling them to share information over the world. The casual networks contain an enormous number of common unrefined data. By researching this data new learning can be gotten. Since this data is dynamic and unstructured regular data mining systems won't be reasonable. Web data mining is a captivating field with tremendous proportion of employments. With the advancement of online casual associations have basically extended data content open in light of the fact that profile holders end up being in progressively unique producers and wholesalers of such are // V denotes the position of nodes, E denotes the set of edges data.

[5] D. Kavitha et. al, 2017

Informal people group has expanded amazing thought in the continuous decade. Relational association areas, for instance, Twitter, Facebook, getting to them through the web and the web 2.0 advances has ended up being dynamically pleasant. People are progressively roused by and relying upon relational association for news, information and feeling of various customers on grouped subjects.

[6] Mohammad Noor et. al, 2017

Today, the usage of relational associations is growing endlessly and rapidly. Extra irritating is the manner in which that these frameworks have transformed into a liberal pool for unstructured data that has a spot with a huge gathering of spaces, including business, governments and prosperity. The growing reliance on casual associations calls for data mining techniques that are likely going to energize improving the unstructured data and spot them inside a systematic model.

III. **PROBLEM IDENTIFICATION**

In past work, survey the execution of the proposed features using SNMDD. We grasp Accuracy (Acc.) and Area Under Curve (AUC) for appraisal of SNMDD. Furthermore, Microaveraged-F1 (Micro-F1) and Macroaveraged-F1 (Macro-F1) are moreover taken a gander at for various name gathering. The typical results and standard deviations, where the investigated capacities are shown without any other individual's info explained names. The results on the IG US and FB US datasets in the customer consider exhibit

that Duration prompts the most exceedingly awful execution, i.e., the eventual outcomes of precision are 34% and 36%, and the AUC are 0.362 and 0.379, independently. As indicated by past work examination there is following issue perceived.

- 1. The unidentified social customers may be described due to high incident work.
- 2. Due to high computation time, area approach ends up complex.
- Peak memory use in the midst of disclosure social 3. districts customers.
- 4. Accuracy of acknowledgment procedure ends up being low.

IV. METHODOLOGY

The Algorithm of proposed technique SLAO (Supervised Learning with Amoeba Optimization) is as per the following

Stage 1: candidateSV = { closest pair from various names } while there are damaging hubs do Discover a nodeviolator Candidate_SV = candidate_SV S violator in the event that any $\alpha p < 0$, expansion of c to S, at that point candidate_SV = candidate_SV \ p proceed till all nodess are pruned

end if end while

Stage 2: Optimize through Amoeba Optimization: Amoeba advancement execute in following advances

Amoeba_Optimization(N, V, E)

o O

// N is a nxn matrix, N_{ii} denotes the extent between knob i and knob j

// s is the root node

$$P_{ij} \leftarrow (0,1] (\forall i, j = 1, 2, ..., n \land L_{ij} \neq 0)$$

$$Q_{ij} \leftarrow 0 (\forall i, j = 1, 2, ..., n)$$

$$r_i \rightarrow 0 (\forall i = 1, 2, ..., n)$$

$$count \leftarrow 1$$

Calculate the centroid of every node

$$\sum_{i} \left(\frac{P_{ij}}{N_{ij}} + \frac{P_{ji}}{N_{ji}} \right) \left(r_i - r_j \right) = \begin{cases} +1 \text{ for } j = s \\ \frac{-1}{n-1} \text{ for } j \neq s \end{cases}$$

Step 3: Sampling process: n highlights of every area through pooling steps, turn into an element, and after that by scalar weighting Wx + 1 weighted, include predisposition bx + 1, and after that by an actuation work, create a thin n times include outline Sx + 1.

V. **RESULTS AND ANALYSIS**

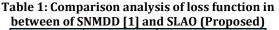
Examinations set-up performed on general source picture, which is generally uses in MATLAB picture taking care of condition, i.e., these photos taken from MATLAB list and besides available on the web. These photos are in grayscale mode. We have setup MATLAB R2013a version for realize the proposed technique to be explicit as SLAO (Supervised Learning with Amoeba Optimization).

International Journal of Trend in Scientific Research and Development (IJTSRD) @ www.ijtsrd.com eISSN: 2456-6470

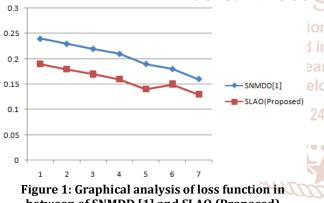
In the occasion that photos are taken from MATLAB picture taking care of vault, the examination of the present works Social Network Mental Disorder Detection (SNMD) [1] and the proposed work SLAO (Supervised Learning with Amoeba Optimization).

The reenactment delayed consequences of the security estimations referenced for the proposed count and other comparable computations by methods for MATLAB are represented. The for all intents and purposes indistinguishable computations include: Social Network Mental Disorder Detection (SNMD) [1] and SLAO (Supervised Learning with Amoeba Optimization).

The disaster limit can be settled on reason given dataset and moreover interesting timespan. The time interval is 1 ms and result consider up to 7 ms.



Time (ms)	SNMDD[1]	SLAO(Proposed)
1	0.24	0.19
2	0.23	0.18
3	0.22	0.17
4	0.21	0.16
5	0.19	0.14
6	0.18	0.17
7	0.16	0.13



between of SNMDD [1] and SLAO (Proposed)

Exactly when time is 1 ms by then estimation of incident stir ends up 0.24 for SNMDD[1] and 0.18 for SLAO (Proposed). Correspondingly when time is 7 ms by then estimation of hardship work 0.16 for SNMDD[1] and 0.1 for SLAO (Proposed). Along these lines mishap content in area procedure may reduce up to 11%.

The calculation time can be resolved on premise given dataset and furthermore extraordinary time period. The time interim is 1 ms and result consider up to 7 ms.

Table 2: Comparison analysis of computation time in between of SNMDD[1] and SLAO (Proposed)

between of SNMDD[1] and SLAO (Froposed)				
Time (ms)	SNMDD[1]	SLAO(Proposed)		
1	6.14	6.11		
2	5.95	5.75		
3	5.88	5.78		
4	5.8	5.32		
5	4.7	4.31		
6	4.5	4.21		
7	4.1	3.81		

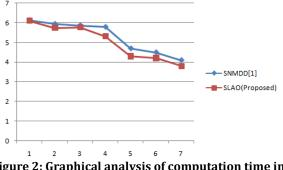
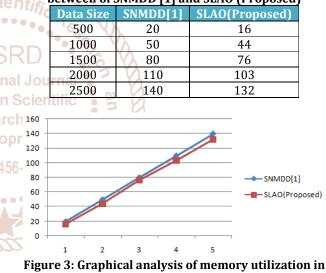


Figure 2: Graphical analysis of computation time in between of SNMDD [1] and SLAO (Proposed)

At the point when time is 1 ms at that point estimation of calculation time ends up 6.14 for SNMDD[1] and 6.12 for SLAO (Proposed). Additionally when time is 7 ms at that point estimation of calculation time 4.1 for SNMDD[1] and 3.98 for SLAO (Proposed). Subsequently time multifaceted nature of recognition procedure may diminish up to 0.31%. The memory use can be resolved on premise given dataset and furthermore various information measure. The time interim is 500 and result consider up to 2500.

 Table 3: Comparison analysis of memory utilization in between of SNMDD [1] and SLAO (Proposed)



between of SNMDD [1] and SLAO (Proposed)

At the point when information size is 500 at that point estimation of memory usage ends up 20 for SNMDD[1] and 15 for SLAO (Proposed). Likewise when information size is 2500 ms at that point estimation of memory use 140 for SNMDD[1] and 135 for SLAO (Proposed). Henceforth memory use of discovery may diminish up to 3.1%. The exactness can be resolved on premise given dataset and furthermore extraordinary number of emphases. The time interim is 5 and outcome consider up to 25.

Table 4: Comparison analysis of accuracy in between
of SNMDD[1] and SLAO (Proposed)

Number of Iterations	SNMDD[1]	SLAO(Proposed)
5	87	92
10	91	96
15	90	93
20	89	94
25	88	92

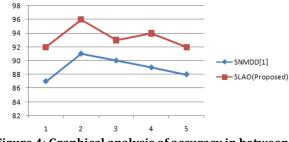


Figure 4: Graphical analysis of accuracy in between of SNMDD [1] and SLAO (Proposed)

At the point when number of emphases is 5 at that point estimation of precision winds up 87 for SNMDD[1] and 90 for SLAO (Proposed). Additionally when number of cycles is 25 at that point estimation of exactness is 88 for SNMDD[1] and 89 for SLAO (Proposed). Henceforth exactness of identification may increment up to 1.31%.

VI. CONCLUSION

We propose another tensor strategy for getting potential highlights from numerous OSNs for SNMD identification and SNMD system to look through different qualities from OSN information logs. This examination speaks to the joint effort between PC researchers and psychological wellness analysts to address new issues in SNMD. As a following stage, we want to study highlights removed from interactive media content by NLP and PC vision strategies.

- 1. Adversity content in disclosure procedure may lessen.
- Time multifaceted nature of area procedure may [14]) 2. decrease.
- 3.
- Accuracy of area may improve. 4

We likewise want to further research new issues from the viewpoint of informal community specialist organizations, lopme for example, Facebook and Instagram and to improve the prosperity of OSN clients without trading off client duty.

VII. REFERENCES

- [1] Hong-HanShuai, Chih-Ya Shen, De-NianYang, Yi-Feng Lan, Wang-Chien Lee, Philip S. Yu and Ming-Syan Chen, "A Comprehensive Study on Social Network Mental Disorders Detection via Online Social Media Mining", IEEE Transactions on Knowledge and Data Engineering, 2017.
- [2] Shilpa Balan, Janhavi Rege, "Mining for Social Media: Usage Patterns of Small Businesses", Business Systems Research, Vol. 8 No. 1, 2017.
- [3] Aradhana S. Ghorpade, "Survey on intelligent Data Mining of Social Media for improving health Care", International Journal of Computer Science and Information Technologies, Vol. 8 (4), 2017.
- [4] S.G.S Fernando, Md Gapar Md Johar and S.N. Perera, "Empirical Analysis of Data Mining Techniques for Social Network Websites", An international journal of advanced computer technology, 3 (2), February-2014.
- [5] D. Kavitha, "Survey of Data Mining Techniques for Social Networking Websites", International Journal of Computer Science and Mobile Computing, Vol. 6 Issue. 4, April- 2017.
- Mohammad Noor Injadat, Fadi Salo and Ali Bou Nassif, [6] "Data Mining Techniques in Social Media: A Survey", http://dx.doi.org/10.1016/j.neucom.2016.06.045, 2017.

- Mariam Adedoyin-Olowe, Mohamed Medhat Gaber and [7] Frederic Stah, "A Survey of Data Mining Techniques for Social Network Analysis", International conference On Data Science, 2016.
- [8] Ravneet Kaur and Sarabjeet Singh, "A Survey of Data Mining and Social Networking Analysis Based Anamoly Detection Techniques", Elsivier Informatics journal, 2016.
- [9] Bogdan Batrinca, Philip C. Treleaven, "Social media analytics: a survey of techniques, tools and platforms", Springer Journal of Data Engineering, 2014.
- [10] Helen Kennedy and Giles Moss, "Known or knowing publics? Social media data mining and the question of public agency", Big Data & Society July-December 2015.
- [11] Dr. Mamta Madan and Meenu Chopra, "Using Mining Predict Relationships on the Social Media Network: Facebook (FB)", International Journal of Advanced Research in Artificial Intelligence, Vol. 4, No.4, 2015.
- Nikolaos Panagiotou, Ioannis Katakis and Dimitrios [12] Gunopulos, "Detecting Events in Online Social Networks: Definitions, Trends and Challenges", International Journal of Data Engineering, Springer International Publishing Switzerland 2015.
- [13] M. Vedanayaki, "A Study of Data Mining and Social Network Analysis", Indian Journal of Science and Technology, Vol 7(S7), 185–187, 2014.

G Nandi and A Das, "Online Social Network Mining: Current Trends and Research Issues", International Memory utilization of disclosure may diminish. ernational Joyournal of Research in Engineering and Technology, Trend in Scier2014.

- ard[15]n Sanjeev Pippa,Lakshay Batra, Akhila Krishna, Hina Gupta, Kunal Arora, "Data mining in social networking sites : A social media mining approach to generate effective business strategies", International Journal of Innovations & Advancement in Computer Science, 2014.
 - Jerzy Surma and Anna Furmanek, "Data mining in on-[16] line social network for marketing response analysis", IEEE International Conference on Privacy, Security, Risk, and Trust and IEEE International Conference on Social Computing, 2011.
 - David Jensen and Jennifer Neville, "Data Mining in [17] Social Networks", Dynamic Social Network Modeling and Analysis, National Academy of Sciences, November 7-9,2002.
 - [18] C. Andreassen, T. Torsheim, G. Brunborg, and S. Pallesen. Development of a Facebook addiction scale. Psychol. Rep., 2012.
 - B. Viswanath, A. Mislove, M. Cha, and K. P. Gummadi. [19] On the evolution of user interaction in Facebook. WOSN, 2009.
 - [20] E. Ferrara, R. Interdonato, and A. Tagarelli. Online popularity and topical interests through the lens of Instagram. HT, 2014.
 - [21] M. Saar-Tsechansky and F. Provost. Handling missing values when applying classification models. JMLR, 2007.
 - [22] I. Witten and E. Frank. Data mining: practical machine learning tools and techniques with Iava implementations. Morgan-Kaufmann, San Francisco, 2000.