

International Journal of Trend in Scientific Research and Development (IJTSRD) International Open Access Journal | www.ijtsrd.com

ISSN No: 2456 - 6470 | Volume - 2 | Issue - 6 | Sep - Oct 2018

.....

Milkweed Plantcalotropis, A Review

Sri Padmapriya. R¹, Dr. Anita R. J. Singh²

¹Research Scholar, ²Associate Professor

PG & Research Department of Biotechnology, Women's Christian College, Chennai, Tamil Nadu, India

ABSTRACT

A medicinal plant is one that can be used for traditional and therapeutic uses and is also a precursor the synthesis of life saving for drugs. *Calotropisgigantea*, *Calotropis* procera and Calotropis acia are some such plants. Calotropis gigantea, Calotropis procera and Calotropis acia belongs Asclepiadaceae family.The to the geographical distribution of Calotropis gigantea, Calotropis procera, and Calotropis aciahave been seen in several places throughout Asia. This review elaborates on the phytochemical composition and bioactive compounds and their therapeutic uses present in these plants. The vegetative and floral characteristics of *Calatropisgigantea*, *Calotropis* procera and Calotropis acia have been differentiated for better understanding of these unique plants. The medicinal and pharmacological applications of gigantea, Calotropis *Calotropis* Calotropis aciahave been illustrated.

Keyword: Calotropis acia, Calotropis gigantea, Calotropis procera, International plant Index.

INTRODUCTION

The Indian systems of medicine has been a part of the culture and tradition of India down the centuries.[1]A medicinal plant is any plant which, in or most of it contains substance that can be used for therapeutic purpose or which is a precursor for the synthesis of useful drugs. The plant that posses therapeutic properties or exert beneficial pharmacological effects on the animal body are designated as "Medicinal plant" [2, 3]. *Calotropis* is one among the most sorts after medicinal plant. *Calotropis* belongs to the Asclepiadaceae family. According to International Plant Name Index (IPNI), three species of *Calotropis* plants have been accepted for their therapeutic properties they are: *Calotropis gigantea*, *Calotropis procera* and *Calotropis acia*[4].

Calotropis gigantea:-

Calotropis gigantea is a shrub. It is drought resistant, salt-tolerant weed found roadsides, lagoon edges. It is used to treat rheumatism, indigestion, cold fever, ring worm of scalp, swelling, pain, tumour, piles. Different parts of the plant such as leaves, root, bark, flower and latex shows wound healing, anti -microbial, anti-candida, anti-nematicide, anti-oxidant, and analgesic activity. [5]

Calotropis procera:-

osition and *Calotropis procera* is also a shrub. It is drought resistant and salt-tolerant to a relatively high degree. All the parts of Calotropis procera are in common use in indigenous system of medicine. Different parts of the plant such as latex, leaves, root, bark and wood are used to treat ring worm, guinea worm blisters, scorpion stings, ophthalmic disorder, laxative, jaundice, toothache, sterility and whooping cough. They possess a number of biological activities such as proteolytic, antimicrobial, larvicidal, nematocidal, anti-cancer and anti-inflammatory. **[6]**

Calotropis acia:-

Calotropis acia is an under shrubs or herb. It is a strong medicinal plant. It is used to induce vomiting, purgation and used in the treatment of rheumatism, vitilgo, joint pains, mumps and ear-aches.



Fig.1: Calotropis gigantea



Fig.2: Calotropis procera



Fig.3: A plant of Calotropis acia

Systematic position of Calotropis gigantea, Calotropis procera and Calotropis acia[6,8]:-

	• • • • • • • • • • • • • • • • • • •	s gigunieu, Culoiropis proceru and Culoir	· · · · · ·
Classification	Calotropis gigantean	Calotropis procera	Calotropis acia
Kingdom	Plantae-Plants	Plantae-Plants	Plantae-Plants
Sub kingdom	Tracheobionta-Vascular	Tracheobionta-Vascular plants	Tracheobionta-Vascular
	plants		plants
Super	Spermatophyta-Seed	Spermatophyta-Seed plants	Spermatophyta-seed
division	plants 🖌 🕥 🔍	IJISKU NA V	plants
Division	Mangliophyta-Flowering	Mangliophyta-Flowering plants	Mangliophyta-
	plants inte	rnational Journal 🍒 🗂	Flowering plants
Class	Mangliopsida-	Mangliopsida-Dicotyledons 🛛 🔍 🔥	Mangliopsida-
	Dicotyledons	rend in Scientific	Dicotyledons
Sub class	Asteridae	Asteridae roh and	Asteridae
Order	Gentianales	Gentianales	Gentianales
Family	Apocynacea	Apocynacea Ment	Apocynacea
Sub Family	Asclepiadoideae	Asclepiadoideae	Asclepiadoideae
Tribus	Asclepiadeae	Asclepiadeae	Asclepiadeae
Sub Tribus	Asclepidinae	Asclepidinae	Asclepidinae
Genus	CalotropisR.Br-Calotropis	Calotropis R.Br-Calotropis	Calotropis
Species	Calotropis gigantea	Calotropis procera(Aiton).W. T. Aiton-	acia
_	*4	rooster tree	

Systematic position:-

The Systematic position of *Calotropis gigantea*, *Calotropis procera* and *Calotropis acia* has been tabulated. [Table-1]



Fig.4: Flowers of *Calotropis procera* and *Calotropis gigantea* **Table-2:-Vernacular name [6, 2, 10, 11, 12, 13, 15, 16, 17]**

Languages	Calotropis gigantea	Calotropis procera	Calotropis acia
English	Crown flower,	Mudra, Rooster tree,	Madar, Giant Milk-
-	Asclepiadaceae gigantea,	Asclepiadaceae procera, Articula	weed, Rooster tree
	Giant Calotrope, Swallow-	tree, Dead Sea apple, Sodom	,Mudar plant
	wort, Giant Milk weed,	apple, Rubber brush ,French	
	Kapal-kapal, bowstring hemp	cotton, Swallow-wort, Dead sea	
		fruit	
Tamil	Erukku, Malaiyerukku,	Ekka, Yerkum, Vellai erukkan,	Erukku
	Arrkam, Yerkku	velai Erukku	
Hindi	Aaka, Safed Aak,	Aaka, Aanka Ak	Madaar, Aak
Sanskrit	Alanka, Arki,Sadapushpa,	Ark, Alanka, Ravi,	Alarka, Rajaarka,
	Hrasvagnih, Arka, Aditya	Adityapushpika, Alarka,	Shvetarka, Vauka,
		Ksirapara, Mandra	Mandaar,
			Bhasvanmuula, Dinesh,
			Prabhakar
Malayalam	Erikkalachedi, Dinesam,	Remiga, Rembega, Kemengu,	Erukku
	Vellerikk, Vellaerriku,	Errikuentie	
	Chuvanneerikk		
Telugu	Jilledi Puvvu, Uchcinta,	Erra jilledu, Jilledu, Mandaaramu	Uccinta
	Nallajilledu, Uccinta		
Kannada	Ekka, Ekkemale,	Bili aekka, Bili aekkada gida	Ekka
Marathi	Arki, Rui, Ruiti, Lal Arka	Mandara, Rui	Rui
Gujarati	Akondo	Aankando	YA
Manipuri	Angkot 🔄 🔹 Intern	Numseubatong(Ao-Changki)	N
Nepali	Aank, Madaar	Setho Aank, Bahramasse Aank, 🕥	-2
		Aank	
Assamese	Akonda, Akon	Akonrch and	-0
Turkish	Ipekag	Ipekag 📃 👘	-9
Spanish	Lechoso 📢	Algodon extranjero, Cazuela,	2
	N 5 .	bomba 💦 🔨 🛒	9
French	Faux arbre de soie, Mercure	Calotrope, Pomme de Sodome	-
	vegetal		7
Malaysia	Remiga, Rebinga, Kemengu	Rebinga, Kemengu 🦳 🦯	-
Thai	Po thuean, Paan Thuean, Rak	Paan Thuen	-
Vietnamese	B[oot]ng b[oot]ng, l[as]hen,	Saharo-sindish, cây lá hen	-
	Namt[ot]b[at], Bang bien.		
Arabic	Ushar	Ushar, Oshar, tourha, sano,	Oshar
		Fafetone, Dead sea Ushar	
Japanese	Rubik	Rubik	-
Laos	Kok may, Dok kap, Dok hak	Rèmbenga, kĕmengu.	-
Italian	Calotropo	Calotropo	-
German	Kronenblume, Madar-	Wahre Mudarpflanzer, Gomenier	-
	Strauch, Mudarpflanze,		
	Akonfaserstrauch		
Chinese	Niu jiao gua	bai hua niu jiao gua	-
Portuguese	Saco-de-velho	Algodao-de-seda;saco-de-velho	-
Spanish	Mata de sela, Alogon de seda	Alogon de seda, Algodon	-
-		extranjero, mata de sela	
		extranjero, mata de sera	l

The Vernacular name of *Calotropis gigantea*, *Calotropis procera and Calotropis acia* has been tabulated. [Table-2]

Table-3: Vegetative Character of Calotropis gigantea, Calotropis procera and Calotropis acia	
[6, 11, 21, 23, 10]	

		11, 21, 23, 10]	
Vegetative Characters	Calotropis gigantea	Calotropis procera	Calotropis acia
Habit and Habitat	It is a shrub or a small tree about 4m tall. Crown flower grow in any habitat, but it thrives in hot, sunny anddryenvironment, including the areas near the coast that are exposed to salt.	It is a shrub which is about 3to 6 feet tall. The tender parts of the plant and the under surface of the leaves are covered with white waxy secretion, called latex.	It is an herb or under shrub. The tender parts of the plant are covered with floccose tomentose.
Stem	They are erect, branched and herbaceous	They are crooked and covered with a fissured corky bark. They are erect, branched, glaborous, woody below and herbaceous.	They are erect, short, branched and corky.
Root	They are simple, branched and woody at the base and covered with a fissured, corky bark. Branches are succulent. They are covered with tomentose (covered with densely matted hairs) when the plants are tender and in later stage they become glaberescent and glacous.	They have a tap root consists which is 3-4m deep, and a secondary root system with woody lateral roots that may rapidly regenerate adventitious shoots when the plant is injured.	
Bark and Branches	The bark is racked and corky. They grow wild on a variety of ensoil in different climates.	The bark is thick, rough and corky and yellow-brown colour; twigs are green and fleshy and may have a covering of tomentum (white fur like hairs).Branches are succulent and dense while tomentose, glaberescent.	
Leaves	They are obovate or oblong, sessile or with petiole.0.2-0.7mm long; lamina elliptic to oblong. 10cm long,3 to 8cm wide, cordate to articulate, acute to round. Colleters 19 or20 pointed at the tip and heart shaped at the base.	Simple,Cauline,sessile,opposit	They are oblong, abruptly short, acute lateral nerves about 6- 7cm on both the sides. The size of leaves varies and ranges between 12- 22 cm in length and 5- 13cm inches breadth. Cuticle is thick and entire.
Flowers	They have a faint odour, downy on outside, arranged in axillary or sub terminal. They have simple or compound inflorescence.	Flowers consist of five small triangular dirty white sepals, five thick ovate petals $(1 \times 1 \text{ cm})$ which are white at the base and purple at the tips and they possess a white five lobed stigma.	Colour of the flower is purplish. It is about 1 inch in diameter.

The Vegetative character of *Calotropis gigantea*, *Calotropis procera and Calotropis acia has* been tabulated. (Table-3)



Fig.5: Calotropis gigantea shrub [23]



Fig.6 Calotropis procera shrub[26]



Fig.7: Calotropis gigantea leaves [25]



Fig.8 Calotropis proceraleaves[29]

Floral characters	Calotropis gigantea	s gigantea,Calotropis procera and Calotropis procera	Calotropis acia
Flowers	They are composed of bracteate, complete, actinomorphic bisexual, hypogynous, pedicellate and pedicel upto1-3 cm	They are pentamerous andhermaphroditic (both androecium and gynoecium are present in the same flower).	They are composed of bracteate, pentamerous and have pedicel. Flowering occurs during cold weather from December-March
Inflorescence	They appear in clusters (umbellate cymes)	They are composed of erect, axillary, umbellate cymes and polychasial cyme, one per axil. Peduncle and pedicel are present.	Inflorescence are axillary and terminal umbellate
Calyx	They consists of fivesepals, polypetalous,fivelobed, shortly united at the base, glaberescent,quincidal aestivation.	They consistof fivesepals,polysepalous, quincidal. They are five-lobed with many glands at the base.	Calyx are polysepalous, five in number and lanceolate
Corolla	They have five petals gamopetalous, five lobed, twisted aestivation	They consistoffive petals, gamopetalous, twisted and coloured.	Corolla lobes are erect, acuminate with bluish purple near the apex and whitish at the base.
Androecium	They have five stamens, gynadrous, and anther dithecous and coherent.	They have five Stamens, united with the stigma to form gynostegium (a specialized cap	There are five numbers of stamens which forms stamina column with stigmatic disc to

		111 6.1	
		like mass of tissue covering a	form gynostegium.
		gynoecium); each stamen is	
		represented by two pollinia with	
		their retinaculae. The pollinia of	
		the adjacent anthers are joined	
		by their reticulanae to form	
		corpusculum in a groove to	
		form a unit known as translator.	
Gynoecium	They have bicarpellary	They have two carpels, distinct,	They are bicarpellary,
	apocarpousovary(having	ovaries free but upper portion of	apocarpous, ovary, superior
	carpels free from each	style and stigma are fused,	style, free stigma fused to
	other) and styles are	superior, placentation marginal,	form stigmatic disc
	united at their apex.	ovules many per locule,	
	Pellate stigma with five	pentagonal stigmatic head.	
	lateral stigmatic	amm	
	surfaces. Anthers	Someth	
	adenate to the stigma	Scientic VI	
	forming a gynostegium.	in selenting ~ V	
Fruit	It is simple, fleshy,	Fruit consists of an aggregate of	Pollination is antomophillus.
	inflated, and sub	two dry follicles. They consist	Fruiting occurs during cold
	globose to obliquely	of ovoids. Follicles were 3-4	season from December to
	ovoid follicles up to ten	inches, recurved.	March.
	cm or more in diameter.		÷ 12
	Follicles are recurved up	rnational Journal 🏅	- 8
	to two or one follicles,		N V
	second more often	rend in Scientific 🧃	5 2
	suppressed, 3-4 inches	Research and	a A
	long.	Researchand	
Seed	Seeds are broadly	They are flat obovate up to	28
	ovate, up to 5-7×3-	6×5mm with silky white pappus	2 8
	4mm.	which is up to 3cm or longer.	

The floral characters of Calotropis gigantea, Calotropis procera and Calotropis acia have been tabulated.



Fig.9: Calotropis gigantea flower [27]



Fig.11: Milk weed-Calotropis gigantea fruit [30]



Fig.10: Calotropis procera flower [26]



Fig.12: Calotropis procera fruit [29]



Fig.13: Calotropis gigantea seeds [33]



Fig.14: Calotropis proceraseeds [32]



Fig.15: *Calotropis acia*–Inflorescence [14]

Geographic distribution:

1. Calotropis gigantea:-

*Calotropis gigantea*is common plants which are found in a warm climate in dry, sandy and alkaline soil. In India, it is found throughout the plains and lower hills, usually near water growing up to an altitude of 900 m including Andaman.[5]. It is grown in Africa, South east Africa, Eastern Asia.[36]. It is native in India to Sri Lanka, Iran to China, Malaysia, Indonesia, Africa-Asia.[5]

2. Calotropis procera:-

Calotropis procera is dominant in areas of abandoned cultivation especially sandy soils in the areas of low rainfall: assumed to be an indicator of over-cultivation. This plant is widely distributed in tropical and sub-tropical Africa and Asia.[37].It is native to India, Pakistan, Iran, Pakistan, Nepal, Afghanistan, Algeria, Israel, Kenya, Kuwait, Niger, Nigeria, Oman, Saudi Arabia, United Arad Emirates, Yemen, and Zimbabwe. [6].

3. Calotropis acia:-

Calotropis acia are found in India, Nepal, East, North East India, Tropical Himalayas, Assam, Kamrup, Goalpara and Darjeeling. [38]

Table-5: Phyto chemical studies of *Calotronis species*

	Calotropis gigantea[40,43,5,41] Calotropis procera [39,6,73]												
		C	Calotrop	ois gigai	ntea[40,4	43,5,4 1]		С	lotrop	is pro	cera [3]	9,6,73]	
S.	Experime	Aqueous	Meth	anolic	Etha	nolic	Benzene	Petro	leum e	ther	Me	thanol	ic
Ν	nt	extract	Ext	ract	Extr	act	Extract	E	xtract		E	xtract	
0.		Root	Root	Lea	Stem	Root	Root	Flo	Lea	Ste	Flo	Lea	St
				ves				wers	ves	m	wers	ves	em
1	Alkaloids	+	Ŧ	+	+	+	+	t	J	-	_	-	-
2	Carbohydr	+ ()		a "	•+•	+	•••		7	-	+	+	-
	ates	7	5	Also									
3	Flavonoids	+	5	+		+-	+		-	-	+	+	+
4	Glycosides	+	7	L F	ζ,		Ŷ	+	+	-	+	+	+
5	Tannins &			E		m	5						
	Phenolic	+	-	+	-	+	-	-	-	+	+	+	+
	compound												
6	Saponins	+	-	+	-	+	+	+	-	+	+	-	+
7	Proteins												
	and amino	+	+	-	+	-	-	+	+	+	+	+	+
	acids												
8	Fats and	-											
	oils		+	+	+	-	+	+	-	+	+	-	+
9	Triterpenoi	-	+	+	+	-	-	-	+	-	+	+	-
	ds												
10	Reducing	+	-	-	+	+	-	-	-	-	+	-	-
	sugar												
11	Steroids	-	+	+	-	-	+	-	+	-	+	+	-
701	The phytoshemical studios of Calataonia signature, Calataonia processa, I. Calataonia asia have been tohulated												

The phytochemical studies of Calotropis gigantea, Calotropis procera & Calotropis acia have been tabulated.

....

#-Calotropis acia: Relevant information not available. Medicinal applications and Pharmacological activities of Calotropis gigantea and Calotropis procera:-

1. Anti-bacterial activity:-

In-vitro anti-bacterial activity of methanol extract of Calotropis gigantea leaves against Salmonella typhi, Pseudomonas fluorescens, Pseudomonas aeruginosa and Escherichia coli was done. This study showed clear indication that *Calotropis gigantea* had positive effect on *Pseudomonas fluorescens*. [2]

Studies on the growth and survival dynamics of Escherichia coli, Staphylococcus aureus, Candida albicans and Xanthomonas campestr is of Ethanolic extracts of apical buds and flowers have shown higher growth in Calotropis gigantea which had a good effect on E. coli, S. aureus and C. albicans.[43]

The antagonistic activity of aqueous extract against Staphylococcus aureus, Escherichia coli, Bacillus cerus, and Pseudomonas aeruginosa, Micrococcus luteus and Klebsiella pneumonia revealed that Calotropis gigantea had the maximum zone of inhibition against Escherichia coli whereas lowest inhibition was seen against Klebsiella pneumonia. [44]. Resear

2. Hepatoprotective activity of Liver:

Develop The suspension of alcoholic extract of root and bark of Calotropis gigantea, dissolved in 0.6% (carboxy cellulose) CMC was evaluated for methyl hepatoprotective activity in Wistar rats by inducing hepatic injury with D-galactosamine. [42]. .

3. Larvicidal and Repellent activites:-

The larvicidal efficiency of the latex of *Calotropis* procera against all three important vector species such as Ae, aegypti, An stephesi and Cx. quingefaciatus, vectors of dengue, malaria and Lymphatic filarius respectively in which it was proved that Calotropis procera latex is responsible for the larvicidal properties [45].

The anti-feedant activity of *Calotropis procera* leaves was seen against third instar larvae of Spodoptera lithura done by dip method in extract. The maximum activity detected in chloroform extract. [50]

4. Synthesize of Nanoparticles:-

Thesynthesis of silver nanoparticles (AgNPs) by using serum latex of Calotropis procera at 80°Cinferred that the AgNPs showed strong antibacterial activity against Escherichia coli, Pseudomonas aeruginosa and Serratia sps and Anti-fungal activity against Trichophyton rubrum, Candida albicans and Aspergillus terreus.[46]

The green synthesis of Zinc oxide (ZnO) particles by Zinc nitrate, utilizing the bio components of the leaf extract of Calotropis gigantea has been analysed by X-Ray Diffraction (XRD) and Scanning electron microscopy (SEM) and calculated using Debye-Scherrer's method and represented graphically. [47]

5. Cytotoxicity:-

The sub-acute toxicity study conducted for 28 days with ethanolic and methanolic extract of Calotropis gigantean latex in mouse models suggested that Calotropis gigantea latex does not cause sub-acute toxicity till the level of 1000mg/kg body wt./day for 28days and hence is considered as a phyto medicinal therapeutic agent.

6. Abortificient activity:-

Calotropin isolated from the roots of Calotropis procera when administered to gerbils and rabbits (25mg/kg b. wt) each day for a period of 30 daysinhibited the process of spermatogenesis in male and induced abortion in pregnant females. [49]

7. Nephrotoxic Activity:-

The ethanolic extract of leaves of Calotropis proceraon kidney function and histological integrity in male albino rats indicated that Calotropis procera latex and ethanolic extract of leaves could induce marked toxicity in kidney and the semay be more or less prone to those of abamectin. [48]

8. Anti-diarrhoeal activity:-

The anti-diarrhoeal effects of hydro alcoholic extract of aerial parts of Calotropis giganteaagainst castor oil induced diarrhoea model in rats indicated that it possesses anti-diarrhoeal effect against castor oilinduced diarrhoea in a wide range of diarrhoeal states. [51]

It was observed that the anti-diarrhoeal activity of ethanolic extract of root of Calotropis procera against castor oil induced diarrhoea in rat showed that the extract controlled the condition. [53]

9. Anthelmintic activity:-

The anthelmintic efficiency of ethanolic and aqueous extracts of flower of Calotropis procera against

trematode parasite, *Gastrothylax indicus* showed that the motility and survival of the parasite and inhibition caused in the tegmental enzymes is due to the effect of *Calotropis procera* flowers which acted as a potential vermifuge or vermicide. [52]

10. Antioxidant activity:-

Methanolic extract of *Calotropisprocera* stem and leaves on potato dextrose agar medium (PDE) was used to extract and isolate eight endophytic fungi among them two fungi were found to be *Penicillium spp and Aspergillus spp*. The isolated fungal species showed the presence of flavonoids and phenolic coumpounds. [54]

11. Extraction of oil:-

The essential oil from the dried leaves of *Calotropis procera* was analysed by GC-MS. The two major components- 3, 7, 11, 15-tetramethyl-2-hexadecene-1-ol and 6, 10, 14-trimethyl-2-pentadecanone are used to control arthritis and malaria.[55]

12. Control of Struvite crystals

Struvite crystals comprised of calcium phosphate, calcium oxalate and magnesium phosphate. The results showed the increase in concentration of methanol extract of Calotropis gigantea leaves reduced the growth and nucleation rate of Struvite crystals. The compound identified and HPTLC isolated/characterised by and **NMR** techniques. [67]

S.	Compounds	Common name or IUPAC name of	Calotropis	Calotropis
no		the compound	gigantea	procera
1)	Phytol[55],[56]	3,7,11,151-tetramethyl-2-hexadecen1-ol	Present	Present
2)	6,10,14-trimethyl-2- pentadecanone[55]	Farnesyl acetone	#	Present
4)	3,7,11,15-tetramethy- 2hexadecene-1-ol[55],[56]	Phytotional Journal	Present	Present
5)	3-Buten-2-one-4,2,6,6-trimethyl-1- cyclohexne-1yl[55]	Cyclocitryideneacetone C 5	#	Present
6)	1-Nonadecene[55]	Nondec-1-ene	#	Present
7)	5,9,13-pentadecatriene-2-one- 6,10,14-trimethyl[55]	Farnesyl acetone ent	#	Present
8)	Z-5-Nonadecene[55]	(Z)-nonadec-5-ener	#	Present
9)	Hexadecanal[55]	Palmitaldehyde	#	Present
10)	9-Nonadecene[55]	(E)-9-Nondecene	#	Present
11)	Octadecadienal[55]	Linoleyl aldehyde	#	Present
12)	1-Hexadecanol-2-methyl [55]	2-Methylhexadecan-1-ol	#	Present
13)	4,8,12,16-Tetramethylheptadecan- 4-olide[55]	2(3H)-Furan one	#	Present
14)	2-Butanone-4,2,6,6-trimethyl-1- cyclohexen-1-yl [55]	Dihydro-beta-ionone	#	Present
15)	3-O-{-l-rhamnopyranosyl(1 \rightarrow 2)-β- D-glucopyranoside}(1 \rightarrow 2)-β-D- glycopyranosyl-(1 \rightarrow 3)-β-D- glucopyranoside]-3β-hydroxyolean -12-ene-oic acid [56]	Oleanolic acid	#	Present
16)	3β-Hydroxy olean-12-ene-28-oic acid-28-O-β-D glucopyranoside [56]	Oleanolic acid	#	Present
17)	Furan-2-carbaldehyde [57]	Furfural	Present	#
18)	3-Hexyn-1-ol[57]	Cis-3-Hexen-1-ol;Blatteralkohol	Present	#
19)	Gentanol[57]	Heptan-1-ol	Present	#
20)	Benz aldehyde[57]	Melonol	Present	#

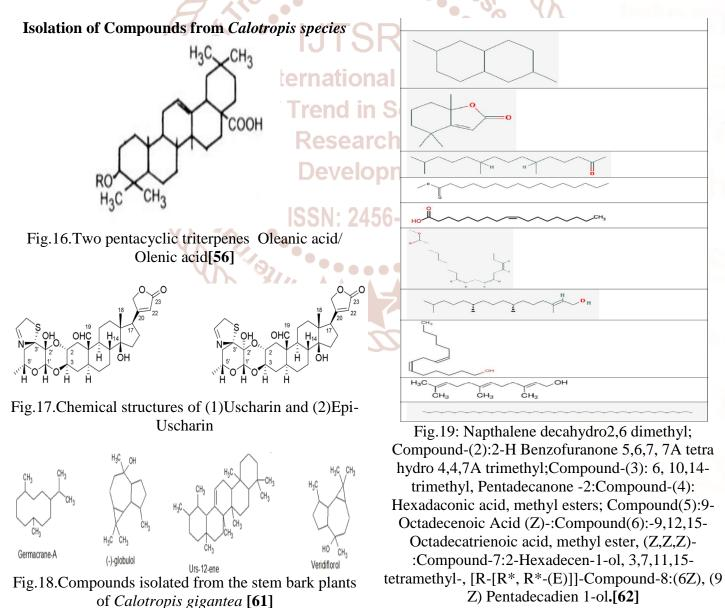
Table.6:-Bio active compounds extracted from Calotropis species

21)	2-Methyl-6-hepten-1-ol [57]	6-Hepten-1-ol,2 methyl	Present	#
22)	6-Methyl-5-hepten-2-ol [57]	Sulatacol	Present	#
23)	$(+)\beta$ -citronellene [57]	D-Rhodinol	Present	#
24)	4-methyl-1-heptenol [57]	Isobutylene	Present	#
25)	Cis-Linalool oxide [57]	Linalool oxide-B	Present	#
26)	2,2,6-Trimethyl-1,4-	Tetrahydro-2,2,6trimethyloxane	Present	#
,	cyclohexandione [57]			
27)	Phenethyl alcohol [57]	Benzyl alcohol	Present	#
28)	Oct-3-en-2-ol [57]	CIS-3-Oct-1-ol	Present	#
29)	3-Thiophenemethanol [57]	Thiophen-3-ylmethanol	Present	#
30)	n-Eicosane[57],[59],[61]	Icosane	Present	Present
31)	Tetradecanoic acid, trim ethyl ester[57]	Methyl myrisate	Present	#
32)	Diisobutyl phthalate[57]	1,2-benzene dicarboxylic acid, bis(2- methyl propyl) ester	Present	#
33)	Stearic acid[57]	Cetylacetic acid	Present	#
34)	n-Tetracosane[57]	Lignocerane	Present	#
35)	n-Docasane[57]	Heneicosane	Present	#
36)	DL-Menthol[57]	Bis(hydroxymethoxy)ethane	Present	#
37)	Nerol [57]	Cis-Geraniol	Present	#
38)	α-Terpiene [57] 💋 🚴 💽	1-Isopropyl-4-methyl-1,3-	Present	#
	9.5.	cyclohexadiene,p-Menth-1,3,diene	(A	
39)	Undecane[57] 🎽 😚 🔎 📷	Hendecane	Present	#
40)	2,3,epoxygeranyl acetate[57]	6,7-Epoxy-3,7-dimethyl-2-octene-1-ol	Present	#
		acetated in Scientific	8	
41)	2,4-dimethyl-Acetophenone[57]	Ethanone	Present	#
42)	Isocyclogeraniol [57]	2,4,6 Trimethyl-3-cyclohexene-1- methanol	Present	#
43)	n-Tridecane[57]	n-undecyclic acid	Present	#
44)	Gardenol [57] 🚺 🖌 🐂	Styrallyl acetate	Present	#
45)	Dill ether [57]	Anethofuran 0-04/0	Present	#
46)	Heptylidene acetone[57]	3-Decen-one	Present	#
47)	4-vinylguaicol[57]	2-Methoxy-4-vinyl phenol	Present	#
48)	p-Cymen-7-ol [57]	4-(1-methylethyl)benzene methanol	Present	#
49)	p-Cyclocitral [57]	Trimethylcyclohexene - 1- carbaldehyde	Present	#
50)	Pinocamphenol [57]	Isopinocamphone	Present	#
51)	Eugenol [57]	4-Allyl-2-methoxyphenol	Present	#
52)	Pinocamphenol [57]	3-pinanone	Present	#
53)	Artemisia alcohol [57]	1,5-Heptadien4-ol,3,3,6 trimethyl	Present	#
54)	3-Phenyl-2-propenoicacid, methyl ester[57]	Cinnamic acid	Present	#
55)	(Z)-Amylcinnamaldehyde[57]	2-Benzylideneheptanal	Present	#
56)	Spathulenol [57]	1H-Cycloprop(E)azulen-7-ol	Present	#
57)	Ribitol,TMS [57]	Ribitol,1,2,3,4,5-pentakis-o-	Present	#
		(trimethylsilyl)ether		
58)	Nerylacetone[57]	Cis-Geranylacetone	Present	#
59)	(E) $-\beta$ -Ionone[57]	Sesquiterpenes	Present	#
60)	5-hydroxy-3,7-	7,4'Di-O-Methylapigenin-5-O-	#	Present
	dimethyoxyflavone-4'-O-β-	glucoside		
	glucopyranoside [58]			

61)	2β ,19-epoxy- 3β ,14 β -diydroxy-19- methoxy- 5α -card- $20(22)$ -enolide [58]	Digitoxins	#	Present
62)	β-andydroepidigitoxigenin-3β-O-	3,4,5Trihydroxy-6-	#	Present
62)	glucopyranoside [58] Uzarigenine[58]	(hydroxymethyl)oxan-2yl]benzoate	#	Dragant
63) 64)	β-anhydroepidigitoxigenin [58]	Odorigenin-B Unidigin	#	Present Present
65)	1-Octanol-3,7-dimerhyl [59]	Dihydrocitonella	# Present	#
66)	2-Methoxy 4-vinyl phenol	4-ethenyl-2-methoxyphenol	Present	#
00)	ethanone [59]	4-ethenyi-2-methoxyphenoi	Flesent	#
67)	Azulene [59]	Cycloheptane	Present	#
68)	Benalaxyl [59]	Galben	Present	#
69)	Beryllium sulphate tetra hydrate[59]	Beryllium monosulphate tetra hydrate	Present	#
70)	Biphenyl [59]	Limonene	Present	#
71)	Campesterol [59]	Campest-5-en-3-beta-ol	Present	#
72)	Cholest-5-en-3- ol,24,Propylidene(3β)[59]	24-Propylidenecholest-5-en-3β-ol	Present	#
73)	Levomenol [59]	Bisobolol	Present	#
73)	Profenofos[59]	Curacron	Present	#
74)	Butane-2,2-dimethyl [59]	Neohexane	Present	#
76)	Cis-vaccenic acid [59]	Asclepic acid	Present	#
77)	B-Tocopherol [59]	Cumotocopherol	Present	#
78)	Z-1,6-Tridecadiene[59]	1,11-Tridecadiene-3,5,7,9-tetrayne	Present	#
79)	L-Glutamic acid[59]	(S)-2-Aminopentanedioic acid	Present	#
80)	Phenol,2,5-bis(1,1-dimethyl)[59]	2,6,-Di-tert-butylphenol	Present	#
81)	5-Nondecen-1-ol [59]		Present	#
82)	D-Mannose-1-phosphate sodium salt [59]	α-D-Mannopyranosyl phosphate	Present	#
83)	Guanidine nitrate[59]	Guanidine mononitrate	Present	#
84)	2-Methoxy 4-vinyl phenol ethanone[59]	2-Methoxyacetophenone	Present	#
85)	Tricosane[59]	Docasane	Present	#
86)	1-[(T-butyl)-dimethyl silyl thin]butane[59]	3-oxo-23,24-bisnorchol-4-en-22 oic acid	Present	#
87)	Calotropone[60]		Present	#
88)	Gofruside[60]	(3S,5S,10R,13R,14S,17R)-14 hydroxy- 13methyl-17-(5-oxo-2H—furan-3yl)- 3[(2R,5S)-3,4,5Z-trihydroxy-6- methyloxxan-2yl]oxy- 1,2,3,4,5,6,7,8,9,11,12,15,16,17 tetradecahydocyclopenta [a]phen-10-carbaldehyde	Present	#
89)	2,3,4-trimethyl hexane[61]	Hexane,2,3,4,trimethyl	#	Present
90)	Decane[61]	Decyl hydride	#	Present
91)	1,3,5 Triisopropyl benzene[61]	2,4,6-Triisopropyl benzene	#	Present
92)	4,hydroxy-4-methylpentan-2- one[61]	2-Methyl-2-pentanol-4-one	#	Present
93)	n-Pentadecane[61]	Pentadekan	#	Present
94)	2,6,10,15,19,23-Hexamethyl- 2,6,10,14,18,22-	Pentahydrosqualene	#	Present

	tetracosahexane[61]			
95)	3,7,11-Trimethyl-2,6,10,12-	2,3,4-trimethylhexane	#	Present
	pentadecatrien-1-ol [61]	-		
96)	2,6,dimethyl tetra-1,5-decane [61]	4,7,Epoxyisobenzofuran-1,3 dione,	#	Present
		,hexahydro-3a,7a-dimethyl		
97)	(6Z),(9Z) Pentadecadien 1-ol [62]	6,9,Pentadecadien-1-ol	#	Present
98)	Farnesol isomer [62]	Polyprenol	#	Present
99)	Tetratetracotane [62]	n-Tetratetracotane	#	Present
100)	2-Hexadecen-1-ol,3,7,11,15-	Phytene-2	#	Present
	tetramethyl-,[R-[R*,R*-(E)]]-[62]		le completion de la com	
101)	9,12,15-Octadecatrienoic acid,	Octadeca-9,12,15-trienoic acid	#	Present
	methyl ester,(Z,Z,Z)- [62]			
102)	Naphthalene	Decahydro-2,6-dimethylnaphthalene	#	Present
	decahydro,2,6,dimethyl			
103)	9-Octadecnoic acid(Z)[62]	Octadec-9-enoic acid	#	Present
104)	2-H Benzofuranone 5,6,7,7A tetra	(2,6,6-Trimethyl-2-	#	Present
	hydro 4,4,7A,trimethyl [62]	hydrocyclohexylidene)acetic acid		
		lactone		

[# signifies that these do not provide any relevant information]



@ IJTSRD | Available Online @ www.ijtsrd.com | Volume – 2 | Issue – 6 | Sep-Oct 2018

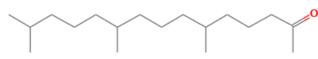
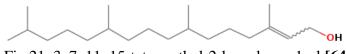
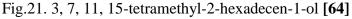
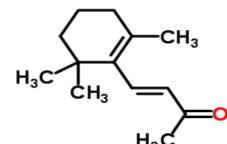
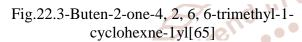


Fig.20. 6, 10, 14-trimethyl-2-Pentadecanone [63]









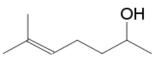


Fig.23.6-Methyl-5-hepten-2-ol [66]

Economic importance of Calotropis species

- 1. *Calotropis spp.*, acts as a soil binder and prevents soil erosion. It is also used as green manure and used for mulching.[66]
- 2. The extracts of *Calotropisspp*, leaves and latex are used for Nematicidal activity.[66]
- 3. The fine fibre obtained from the bark of *Calotropis gigantea* is used in making textiles, fishing net and bowstrings. It can be used to make pillows and mixed with other fibre to make clothes.[68],[71]
- 4. A strong fibre is obtained from the stem of *Calotropis procera* used for making ropes, gunny bags, fishing net, cot-ropes, bow strings and used in the manufacture of pulp and duplicating stencils (Mimeograph). [69],[72]
- 5. Strong inner barks from *Calotropis procera* are used to produce binding material and are processed into fabrics.[69],[70]
- In Brazil, *Calotropis procera* is used as an animal feed as it produces green biomass and dry matter.
 [74]
- 7. The parts of *Calotropis* such as root, stem, leaf and flowers have vermicidal, bactericidal, emetocathratic (vomiting& purging) and dig italic properties.[6]

- 8. An infusion of bark powder of *Calotropis procera* is used for the treatment of leprosy and elephantiasis. **[6]**
- 9. The tonic prepared from *Calotropis procera* is used for asthma and catarrh[**6**]
- 10. The latex is used for treating ring worm, guinea worm blisters, scorpion stings, venereal sores and ophthalmic disorders.[6]
- 11. The milky sap of *Calotropis procera* act as a rubefacient, purgative and caustic compound[**6**]
- 12. *Calotropis* roots are used as bio- sorbent in waste water for copper remediation.[66]
- 13. *Calotropis* which yields 90tons of biomass twice a year and is a potential source of renewable energy.[66]
- 14. The bark and latex of *Calotropis procera* are used in brewing and to curdle milk.[19]
- 15. The twigs of *Calotropis procera* are applied for the preparation of diuretics, stomach tonic, antidiarrhoeic, asthma, abortion, anthelmintic, cough, dysentery, head ache, lice treatment, jaundice, sore gums mouth toothache, sterility, swellings and ulcer.[19]
- 16. A macerated bark of *Calotropis procera* extract can be used for dehairing and tanning in the leather industry.[19]
- 17. Calotropis procera acts as an ideal plant for monitoring sulphur dioxide emissions in the air.[19]
- 18. Stems of *Calotropis procera* produce a type of charcoal. In India, they are used in making gun powder.[19]
- 19. Stems of *Calotropis procera* are used for roofing and building huts.[19]

Reference:-

- 1. Pramila kori, Prerana alawa, "Antimicrobial activity and phytochemical analysis of Calotropis gigantea root, latex extracts" IOSR Journal of Pharmacy, 4(6).,07-11,2014.
- 2. Poonam Sethi "Morphological, Microscopical, Physico-chemical and Antimicrobial investigations on leaves of *Calotropis gigantea* Linn" International Research Ayurveda Pharm, 5(2)., 193-197,2014.
- 3. *Calotropis gigantea*. *R. Br.*, "Bulletin of Miscellaneous information, Royal Gardens Kew"1htt900; 8(12).,157-168.
- 4. http://www.the plantlistorg/*Calotropis*/tpl/record/kew-2639659.

- 5. Samantha Krishanu and Mishra Divyansh, "Preliminary Physico-Phytochemical and Phyto-Cognostical Evaluation of the leaves of *Calotropis gigantea* (*L*).*R.Br*", International Journal of Pharmaceutical and Chemical sciences, 2(4), .2277-5005, 2013.
- 6. Anil Kumar Sharma, Rajeev Kharb and Raja deep Kaur "Pharmacognostical aspects of *Calotropis procera(Ait) R.Br*", International Journal of Pharma and Bio sciences.,2(3),.480-488,2011.
- 7. http://indilvibe.indel.corp.co.in/*Calotropis-a*ciaeruku-a-medicinal plant.
- 8. http://www.efloras.org/florataxon.aspx{e Flora Nepal checklist 24 Feb2009[1]}
- Sony J. Chundattu, Vijay Kumar Agarwal, N.Ganesh, "Phytochemical investigation ofCalotropis procera", Arabian Journal of Chemistry., 9(1).,230-234,2014.
- 10. Madhurima Dutta, Sarmistha Rej, Shahid Jamal,Sumanta Das and Sabyasachi Chatterjee, "Study of Phytochemical constituents and Antibacterial activity of *Calotropis gigantea*" International Science Journal.,1(4),15-28,2014.
- 11. http://www.feedipedia.*Calotropisprocera*.org/nod e/588
- 12. http://www.flowersofIndia/net/catalogue/slides/cr own%20 flower/html
- 13. http://www.stuartX change.org/kapal-kapal/html.7456.
- 14. http://*Calotropisacia*.Observation on taxonomical characters.
- 15. http://India biodiversity.org/sps/show 32452.
- 16. DietmarBrandes(2005)"*Calotropis procera* on Fueteventura"3(4).,1-7
- 17. RudolfMansfield, R. Buttner (2001) "*Calotropis procera* in Laos"., Mansfied'sEncyclopedia of Agriculture and Horticultural crop,1(3).,12-3412.
- 18. http://www.proto.org.protobase –plant resources of tropical Africa.
- 19. www.world.agro forestry
- 20. http://www.efloraofgandhinagar.in/shrub/*Calotrop isprocera*.
- 21. http://www.biologydiscussion.com/plants/flowerin g plants/family Asclepiadaceae.
- 22. www.missuouri botanical garden.org/*Calotropis procera*/plant finder.

- 23. www.hear.org/pier/sps/Calotropisgigantea/html
- 24. R. Ramasubramania Raja, N. Kishore, M. Sreenivasulu, S. KRasoolBee, S. Nandini, L. Ooha, N. Chaitanya, "*Calotropis gigantea*botanical, pharmacological view"., Journal of Medicinal Plants Studies, 4(3), 87-89.
- 25. www.species.*Calotropis procera*. Medicinal herbs.com.
- 26. www.asgreen.*Calotropis procera*.com.
- 27. www.smart seedstore.com.
- 28. www.dwasgarden.com
- 29. https://www.arkive.org>Calotropisprocera
- 30. http://www.hort.pudre.edu/newcrop/factsheets/*Cal otropis*.hml
- 31. www.shutterstock.com/search/milkweed+plant.
- 32. monarchbutterflygarden.net/milkweed-plant-seeed.
- 33. Preknature-*Calotropis* gigantea seed pod.www.treknature.com
- 34. www.floraofgandhinagar.in/shrub/*Calotropis* procera.
- 35. Flora of China-*Calotropis.* R. Brown, Mem, Wem, Nat, Hist. Soc. 1:39:18:10
- 36. Parhira. S, Zhu. G. Y, Jiang. R. W, Liu. L, Bai. L. P, "2'Epi-uscharin from the latex of *Calotropis gigantea* with HIF-1 inhibitory activity", Scientific Report, 4(1), .47-48, 2014.
- 37. Mossa. J. S, Am. J. Chin Med "Pharmacological studies on aerial parts of *Calotropis procera*"The American Journal of Chinese Medicine, 19(3-4),.223-231,1991.
- Hasder.M, "Worldparts: Synonymicchecklistof vascular plants" Digital resource, 2(1), 24-58, 2018.
- 39. A.Shrivastava,Suchit Singh,Sanchita Singh "Phytochemical investigation of different plant parts of *Calotropis procera*" International journal of Scientific and Research publications 3(8),.2-4,2013.
- 40. Suchita Singh, Sanchita Singh, R.M.Mishra, Mahesh Pal Shrivastava, "Preliminary Phytochemical Screening of *Calotropis gigantea* Leaf" International Journal of Scientific and Research Publications"4(2).,1-3,2014.

- 41. Kalaivani Radhakrishnan. Paneerselvam Thangamani and Vedha Balakrishnan "Antibacterial and Phytochemical analysis of stem and root extracts of *Calotropis gigantea* against pathogens" Malaya Journal of Biosciences., 1(1),49-55,2013.
- 42. Pradeep Deshmark, Tanji Nandgude, Mahendra Singh Rathode, Anil Midha,Nithin Jaiswal,"Hepatoprotective activity of Calotropis gigantea root bark experimental liver damage by D-Galactosamine in rats" International Journal of Pharmaceutical Sciences and Nanotechnology.,1(3),281-286,2008.
- 43. David .M,Bharath.K.R, Bhavani.M "Study of Calotropis giganteaR.Br.Extracts on Growth and survival dvnamics of Selected pathogenic microorganisms" International Biological Engineering 1((1).,1-5,2011.
- Kumar,Loganthan Karthik,Kokati 44. Gaurav Venkata BhaskarRao"Antibacterial activity of Aqueous extract of *Calotropis gigantea* leaves -An In vitro study" International Journal of Pharmaceutical Sciences Review and and Reseach"4(2).,141-144,2010. Trend in S
- 45. Manju singhi, Vinod Joshi and P.K.Dam, "Studies on Calotropis procera as larvicide and repellent 55. W.Okiei, M.Ogunlesi, E.Ofor and E.A.S.Osibote plant against vectors of dengue and DHF in Rajasthan,India''Journal of vector borne diseases.,47(3).,1-5,2004.
- 46. Nadia Hussein Mohamed, Mady Ahmed Ismail, Wael Moutfa Abdel-Mgeed, AhmedAbdel Fattah Mohamed Shoreit "Anti-microbial activity of latex siver nanoparticles using Calotropis procera" Asian Pacific Journal of Tropical Biomedicine.,4(11),876-883,2014.
- 47. Vidya.C, ShilpaHiremath, M.N. Chandraprabha, M. A.LourduAntonyraja,Indu Venu Gopal,Aayushi Jain and Kokil Bansil "Green synthesis of Zno **Nanoparticles** *Calotropis* gigantea" by International Journal of Current Engineering and Technology"., 1(1),.118-120,2013.
- I.Fahim,Osama .M.Ahmed,Magdy. 48. Hanaa W.Boules, Heba.Y.Ahmed, "Nephrotoxic effects of Abamectin and Calotropis procera latex and leaf extract in male albino rats" American Journal of Medicine and Medical science., 6(3).,73-86,2016.
- 49. R.S.Gupta, Nutan Sharma and V.P.DixiT, "Calotropin-Anovel compound fertility for

Ancient control" Science Life,.9(4).,224-230,1989.

- 50. Ga.Bakavathiappan,S.Baskaran,M.Pavaraj and S.Jeyaparvati, "Effect of Calotropisprocera leaf extract on Spodoptera lithura(Fab)" JBiopest,5(1),.135-138,2012.
- 51. H.R.Chitme"Studies on Anti-diarrhoeal activity of Calotropis gigantea .R. Br.in experimental animals" J Phar Pharmaceuticals Science., 7(1)., 70-75,2004.
- 52. Rama Aggarwal, Upma Baghai, "Impact of Anthelmintic efficacy of Calotropis procera on Tegumental enzymes of the trematode, Gastrothylax indicus" **IOSR** Journal of Pharmacy, 4(8)., 26-36, 2014.
- Journal of 53. Vinay Kumar Mishra, Abhishek Nagori and Saima Sheikh"Anti diarrheal activity of Ethanolic extract of Calotropis procera R.Br." Journal of Pharmaceuticals.,2(1).,1-6,2013.
 - 54. Vipin Nagda, Archana Gajbhiye, "Isolation and characterisation of endophytic fungi from Calotropis procera for their anti-oxidant activity" Asian Journal of Pharmaceutical and Clinical Research., 10(3).,254-258,2013.
 - "Analysis of Essentialoil constituents in hydrodistillates of Calotropis proceraR.Br.Roots" ., Research Journal of Phytochemistry,3(3).,44-53,2009.
 - 56. Minakshi Singh and Kalim Javed "Comparative study of Chemical composition of Calotropis gigantea flower, leaf, fruit essential oil" .,Eur.Chem.Bull.,4(10).,477-480,2015.
 - 57. Aditi Gupta, Rachana Singh, Chhavi Purwar, Deepa Chauhan and J.Singh,"Two pentacyclic triterpenes from the stem of Calotropis procera"., Indian Journal of Chemistry., 42(2), .2030-2033,2003.
 - 58. Kamel.H.Shaker, Nagy Morsy, Heidi Zieniecker, Johannes.F.Imhoff, Bernd Schneider "Secondary metabolites from Calotropis procera (Aiton)" "Phytochemistry Society of Europe "3(1).,212-216,2010.
 - 59. Shalini Sharma. Amita Kumari, Mamta Sharma"Comparitive GC-MS Analysis of bioactive compounds in Methanoic extract of Calotropis gigantea(L)W.T.Ation leaf and latex"

International Journal of Pharmacognosy and Phytochemical Research.,8(11).,1823-1827,2016.

- 60. Zhu-Nian Wang, Mao-Yuan Wang, Wen-Li Mei and Hao-Fu Dai, "Anew cytotoxic pregnanone from *Calotropis* gigantea" Molecule Journal.,13(1).,3033-3039,2008.
- 61. Hiren.V.Doshi, Farzin.M.Parabia, Falguni.K.Sheth, Indravadan.L.Kothari,Minoo.H.Parabia,Arabinda Ray " Phytochemical analysis revealing the presence of two new compounds from the latex of *Calotropis procera*(Ait).R.Br.,2(2),.28-30,2012.
- 62. Manal. Y.Saameeh, Amal. A.Mohamed "Characterisation of polyphenols by HPLC, their anti-oxidant and GC-MS analysis of wild Calotropis procera leaves and fruit extracts" International JournalofChemTech Research.,11(01).,319-327,2018.
- 63. webbook.nist.gov/cgi/book.cgi
- 64. webbook.nist.gov/cgi/cbook.cgi
- 65. http://webbook.nist gov>cgi.c book
- 66. *Calotropisgigantea*.http:// feedpedia.org/node/588
- 67. R.Reena Loice, P.Parthiban, A. Leo Standly,"The effect of Calotropis gigantea leaf extract on

Telonen in

Research Journal of Engineering and Technology(IRJET).,5(2).,805-817,2018.

- 68. www.tropical.theferns.info>viewtropicalcalotropis gigantea.
- ferns.info>view 69. www.tropicalthe tropical Calotropis procera.
- 70. NazillaTarabi,HosseinMousazadeh,AliJafari,Jalli Taghizadeh-Tameh, "Design, construction and evaluation of fibre extracting machine from stem" Engineering Calotropis procera in Agriculture, Environment andFood Science direct Article.,8(2).,88-94,2015.
- 71. AllirezaAshori,ZakerBaherini "Evaluation Of Calotropis gigantea as a promising raw material fibre-reinforced composite" Journal for of Composite materials.,43(11).,1297-1304,2009.
- 72. Somnath Maji," Extraction of high quality cellulose from the stem of Calotropis procera" South Asian Journal.,3(3).,113-118,2013.
- 73. Isaias Vitorino Batista De Almeida, Diogo Gonçalves Nesder, Fabiane Rabelo Da Costa Batista, Wellison Filgueiras Dutra. "Characterization and early selection of silk blossom (Calotropis procera) genotype with growth control of Struvite crystals" International conforage potential" Revista Caatinga journal .,30(3).,1983-2125,2017. Developi