



International Open Access Journal

ISSN No: 2456 - 6470 | www.ijtsrd.com | Volume - 2 | Issue - 5

Use of Rice Husk Ash as an Admixture to Substitute of Portland Cement in Concrete

Asif Farooq¹, Mr. Misba Danish²

¹Student, ²Assistant Professor Department of Civil Engineering, Al-Falah School of Engineering and Technology Al-Falah University, Faridabad, Haryana, India

ABSTRACT

The increase in rate of construction increases the rate demand of Portland cement now a day. Due to urbanization it is estimated that the production of cement increase up to 200 million ton in 2015. Being development of nation on one side, the side effect grows in form of global warming. Increased rate of industrialization leads to Production of toxic gases like CO, CO2, and other hazardous gases leads to ozone depletion which is main cause of global warming & a threat to environment. CO2 gas contributes in relation to 63.33% of global warming. The factories which manufacture cement are responsible for a quantity of the CO2 gas production because the production of one ton of Portland cement emits around one ton of CO2 into the ambiance. To eliminate the main cause of global threat (CO2), the new idea came in to existence i.e. use of substitute materials in construction industry. For this purpose, the uses of industrial dissipate products and agricultural by products are very beneficial. These industrial dissipate and agricultural by products such as Silica Fume, Rice Husk Ash, Slag, and Fly Ash etc, are capable of used as cementing materials due to their pozzolanic behavior, these products require large tract of lands for dumping. Great amount of dissipate achieve as by products from several of the industries can be the main sources of such alternate materials. The world rice crop is estimated at 596 million tons per year and India is second major producer of rice in the world with yearly production of 146 million tons per year.

The RICE HUSK ASH (RHA) can be utilize as a substitute material as replacement for ordinary Portland cement. This technology may possibly

decrease the CO2 discharge to the environment caused by the cement industries.

In the present study, a possibility has completed to use of Rice Husk Ash as an admixture to substitute of Portland cement in concrete, and an effort has been made to explore the strength parameter of concrete. For control concrete, IS method of mix design has taken on and considering this a basis, mix design for replacement technique has been finished. Five dissimilar replacement levels 5%, 7.5%, 10%, 12.5% and 15% are selected for the study concern to replacement method with range of curing stage starting from 7 days and 28 days are considered in the present study. The water/cement ratio used in this study is 0.40.

The all results were compared to concrete without RHA. The compressive, split tensile and flexural strength were compared with those concrete without RHA. The results show that the rice husk ash gives the good performance on compressive, split tensile and flexural strength at the age of 28 days of curing. The results were evaluated with the concrete without RHA. The saturated water absorption results shows that the percentage of water absorption of concrete with containing 7.5- 12.5% replacement of cement by RHA is decrease as compare to concrete without containing RHA.

INTRODUCTION

The rice husk is the residual material produced during milling process of paddy. The outer covering of paddy grain is surrounded by the byproduct known as husk when burning of this rice husk is done in proper

manner in a furnace, the rice husk ash is obtained. In the burning process of rice husk, this husk has approximate 75% organic volatile substance and remaining 25% weight of husk is transformed into ash and this ash is known as rice husk ash (RHA).The RHA contains about 80-90% amorphous silica. In every 1000 kg of paddy, approximate 25% (250 kg) of husk is produced, and around 75% (750 kg) of rice is produce. In the milling process when this husk is burnt in the boiler approximate 25% (55 kg) of rice husk ash is produced.

Rice husk ash acts as a Pozzolanic material which have reactive high silica or alumina, which have little or no binding property, but when this pozzolanic materials react with lime in the presence of water, it will set and become harden like ordinary Portland cement. Pozzolanic materials are best alternative which substitute cementing material instead of ordinary Portland cement. Pozzolanas can be intermingling with OPC for improving the strength and durability of concrete. The pozzolanic material reduces the cost of construction.

From the industrial and agriculture waste a wide variety of siliceous or aluminous materials may be pozzolanic. The rice husk is commonly available from the agriculture waste and is has the greatest potential, after burning of rice husk in rice mill produce large amount of ash which contain high amount of silica (90%). India is a second major country which producing rice, and the huge quantity of husk is produce during milling process of paddy. In India annually approximate 20 million ton of rice husk ash is produced. From 5 ton of rice paddy about one ton husk is produced. The yearly production of RHA is about 20 ton.

Burning of Rice husk ash should be done in proper manner.

At the temperature 550° C – 800° C amorphous silica is produced and after the 800° C (at high temperature), crystalline silica is formed. The properties of amorphous silica are different from crystalline silica so it is important to make the desire temperature to get the correct specification for the particular end use. In this study the ordinary Portland cement is replaced by RHA at different proportion such as 5%, 7.5%, 10%, 12.5% and 15% to study different strength properties, saturated water absorption of concrete and comparison of strength at different age of curing.



Figure 1.1 Planting Rice in fields (Sourcewww.rkmp.co.in)



Figure 1.2 Rice Husk after the milling process of paddy (Source-https://commons.wikimeadia.org)



Figure 1.3 RHA after the burning of rice husk in boiler (Source- www.ceoriceoil.com)

JUSTIFICATION OF THE STUDY

Rice husk is the residual material after milling process of paddy usually dumped or burned, which may cause to environmental problems like air pollution & damage to land on which it is dumped. By this study we can use rice husk ash as a cementitious material in construction industry because of their pozzolanic behavior. Rice husk ash contain high amount of silica & by the use of rice husk ash as a cementitious material with partially replacement of cement it gives high strength concrete and durable concrete. Use of rice husk ash can reduce the environmental problem such as ash fly in air and substitute the problem of land for dumping. When the cement is prepared the CO2 emit in large amount so we can use rice husk ash as cementitious material to reduce the CO2 gas which is responsible for global warming.

IMPORTANCE IN CONSTRUCTION / CIVIL ENGINEERING

- Rice husk ash improves strength of concrete.
- ➤ Use of RHA with cement improves stability.
- Rice husk ash reduces heat evolution.
- Rice husk ash blocking the large voids in the hydrated cement paste through pozzolanic reaction.
- Rice husk ash decreases permeability of concrete.
- Rice husk ash modifies physical and thermo physical properties of concrete.
- Surface area of RHA in concrete does not decrease with increasing temperature.

OBJECTIVE OF THE PROJECT

The aim of the present investigation is:

- To study different strength properties compressive Strength, flexural strength and split tensile strength of Rice husk ash concrete with age in comparison to Control concrete.
- To study the relative strength development with age of Rice husk ash concrete with Control concrete of same grade.
- To determine the optimum level of replacement of ordinary Portland cement with rice husk ash.
- > To determine the initial setting time and final setting time of rice husk ash concrete.
- To determine the workability of Rice husk ash concrete with super plasticizer. To conduct durability study on Rice husk ash concrete with mineral admixtures.

SCOPE OF THE PROJECT

- The Experimental investigation is planned as under:
- To obtain Mix proportions of Control concrete by IS method.
- To conduct Compression test on RHA concrete and control concrete on standard IS specimen size

150x150x150 mm.

- To conduct split tensile test on RHA concrete and control concrete on standard IS specimen size 150x300 mm.
- To conduct Flexural test on RHA concrete and Control concrete on standard IS specimen size 100 x 100 x 500 mm.
- To conduct durability test on RHA concrete on standard IS specimensize 100x100x100 mm.

LITERATURE REVIEW

1. Chai Jaturapitakkul and Boonmark Roongreung (2003)

In this study the researcher suggest a new cementitious material from a mixture of 50% rice husk ash and 50% calcium carbide residue. This mixture shows cementing property and identify as a pozzolanic reaction between the two materials without OPC in the mixture. In this study the different properties such as compressive strength and flow were investigated when rice husk ash and calcium carbide residue were used as a cementitious material. In this study the setting time of new material is greater than the OPC paste. The highest compressive strength of mortar is obtained by the ratio of RHA and CCR of 50:50 by the weight at curing age of 28 days. The mixture from CCR and RHA has a high potential to be used as a cementing material according to compressive strength of mortar.

2. Deepa G. Nair , K.S. Jagadish , Alex Fraaij (2006)

This study shows the RHA was produce by the different types of field oven and the property were discussed in this paper. The performance of oven has discussed to classify most suitable method to produce reactive pozzolanic material as a substitute of cement for the low strength of conduction application. The long term strength of RHA pozzolanas with lime or cement is investigated to recommend a sustainable reasonable opportunity in rural construction applications.

3. Gemma Rodrı'guez de Sensale (2006)

This study gives the information about the improvement of compressive strength of concrete with RHA at the age of 91 days. In this study two different replacement of cement were used by RHA 10% and 20%. Three different water/cement ratios were used in this study 0.50, 0.40 and 0.32. The all results are compared to concrete without RHA. The compressive, split tensile strength and air

Resea

permeability are compared with those concrete without RHA. The results show that the residual rice husk ash gives the good performance on compressive strength but the long term behavior of concrete with rice husk ash produces by proscribed burning was more important. The splitting tensile and air permeability results show that the burning temperature of RHA should be in control manner.

4. Gemma Rodríguez de Sensale (2010)

This paper discuss about the influence on durability aspects by the partially replacement of OPC by RHA and the investigation has done on high performance cementitious materials. Two RHAs (amorphous and partially crystalline optimized by dry-milling) and different water-cementitious materials ratio and different percentages of RHA replacement levels are investigated in this study. The durability aspects were tested namely air permeability, chloride ion penetration, alkali-silica expansion, sulfate and acid resistance. The result was evaluated with the concrete without RHA. It is concluded from the tested properties that the incorporation of both RHAs in concretes explain different behaviors for chloride ion penetration and air permeability depending on the water-cementitious materials ratio. In mortars, it reduces the mass loss of specimens exposed to hydrochloric acid solution and decreases the expansion due to sulfate attack and the alkali-silica reaction.

5. Hwang Chao-Lung, Bui Le Anh-Tuan, Chen Chun-Tsun (2011)

This study shows the influence of partially replacement of cement by RHA derived from the South Vietnam produced by burring of rice husk in the boiler. For improvement of pozzolanic reactivity of RHA it is ground for 1 hour. The ground RHA and non-ground RHA were investigate to check the strength. The different types of properties were investigated in this study include compressive strength, concrete electrical resistivity, and ultrasonic pulse velocity. In the testing of concrete some properties were investigated compressive strength, concrete electrical resistivity, and ultrasonic pulse velocity. After the testing of concrete the results explain that the non-ground RHA can be applied as a pozzolanic material. The smallest particle size of ground RHA increases the compressive strength of concrete. After the testing of concrete the result shows that the RHA can be used up to 20% with cement without adversely affecting the strength and durability properties of concrete.

6. Rahmat Madandoust, Malek Mohammad Ranjbar, Hamed Ahmadi Moghadam, Seyed Yasin Mousavi (2011)

In this paper the influence of RHA on concrete properties and durability aspect were studied. To determine the appropriate percentage of rice husk ash for partial replacement of OPC, mixture with 0-30% rice husk ash and test were established and mechanical properties were determined. The durability test was conduct in aggressive environment 5%Nacl with wet dry cycling, was assess for 11 months.

The degree of damage was considered by determining the percentage of decrease in compressive strength and chloride ions penetration as compare with control specimens. The result shows that the partial replacement of cement by rice husk ash enhanced durability and homogeneity but did not increase the early age compressive strength of concrete.

7. M.F.M. Zain, M.N. Islam , F. Mahmud, M. Jamil (2011)

This paper discuss about production procedure of RHA from rice husk and the quality of RHA produced using rudimentary oven of the National University of Malaysia. Two grinding methods and three combustion methods were used to determine the physical properties and chemical aspects of RHA produced.

Combustion temperature distribution of the furnace, silica crystallization phase, ash particle size, and chemical content of the produced RHA were considered using X- ray diffraction analysis and scanning electron microscopy. The test results shows that the combustion period, chilling duration, and grinding process and duration are essential in obtaining RHA of standard fineness and quality. Air ducts in the furnace are extremely useful in order to provide air for appropriate burning of rice husk

8. S. BAHRI, H. B. MAHMUD (2013)

This study gives the good technical option of using rice husk ash to produce high performance concrete of 100 MPa. The variables of study consist of level of cement replacement by RHA and effect of grinding of RHA. The fine aggregate used was mining sand as an alternative of silica sand which is commonly used in

producing high performance concrete. The level of cement replacement by RHA was at 0%, 10%, 15 % and 20 % and the particle size of the RHA used was 13.50 μ m, 20.43 μ m and 29.92 μ m. The results show that the use of 10 % RHA with the average particle size of 20.43 μ m gave better compressive strength from 3 days onwards compared to control OPC and silica fume and the use of 20% of RHA with the average particle size of 13.50 μ m at 28 days gave better compressive strength compared to control OPC and silica fume.

9. Ha Thanh Le, Sang Thanh Nguyen, and Horst-Michael Ludwig (2014)

It is an experimental study of the influence of partially replacement of cement by RHA on strength and durability and workability, of high performance finegrained concrete. The results show that the replacement of cement with RHA to HPFGC **C** improved splitting tensile strength, compressive **F** strength and chloride penetration resistance. In this study the results are shows that the ratio of compressive strength to splitting tensile strength of high performance fine-grained concrete was lower than that of normal concrete, especially for the concrete made with 20 % RHA. Compressive strength and splitting tensile strength of HPFGC containing RHA was similar and a little higher, than for HPFGC containing SF.

METHODOLOGY Experimental

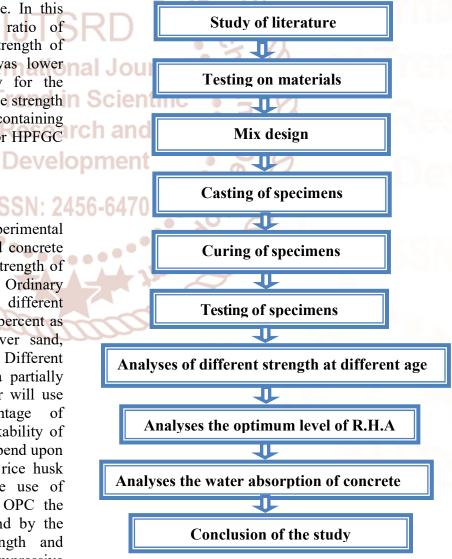
The nature of this study is based on experimental program. This study will focus on standard concrete of M40 concrete grade with characteristic strength of 40 N/mm2 at 28 days with ingredients of Ordinary Portland cement and rice husk ash at different percentages such as 0, 5, 7.5, 10, 12.5, 15 percent as binder, 20 mm coarse aggregate and river sand, Conplast SP430 G8 as a superplasticizer. Different percentage of rice husk ash will use as a partially replacement of cement and superplasticizer will use for improve workability. The percentage of superplasticizer will depend upon the workability of concrete. The superplasticizer doses also depend upon the percentage replacement of cement by rice husk ash without loss of workability. By the use of different percentage of rice husk ash in OPC the optimum value of replacement can be find by the compressive strength, split tensile strength and flexural strength of concrete. The compressive strength, split tensile strength, flexural strength test

will be on universal testing machine with mold of cube, cylinder and beam respectively at 7 days and 28 days.

The process of this experimental study is given below:

- Study of literature
- Procurement of materials
- Testing of materials
- Mix design
- Casting of specimens
- Curing of specimens
- Testing of specimens
- > Analyses of different strength at different age
- Analyses the optimum level of R.H.A & Conclusion of the study

METHODOLOGY USED TO ANALYSE THE OPTIMUM QUANTITY OF R. H. A AND STUDY COMPARISION OF STRENGT CHARACTERISTICS ARE GIVEN FOLLOWING.



MATERIALS USED **Rice Husk Ash**

Rice Husk Ash used in the present experimental study was obtained from KRBL RICE MILL Ghaziabad, U.P. Specifications and Physical Properties and of this RHA are given in Table 4.1 and 4.2.

Table 4.1 Specification of procured Rice Husk Ash	
Specifications of Rice Husk Ash	
Silica	90%minimum

Silica	9070IIIIIIIIIIIIII	
Water absorption	2% maximum	
Mean Particle Size	25 microns	
Color	Grey	

Table 4.2 Physical properties of procured Rice Husk	
Ash Su Su	21

Physical propert	required proper	
Physical State	Solid – Non Hazardous	experimental wo
Appearance	Very fine powder	as per the specif A. Specific grav
Particle Size	25 microns – mean	B. Fineness mo
Color	Greyternatio	onal Journa
Odor 💋	Odorless	COARSE AGG Crushed granite
Specific Gravity	2.3	used as coarse
		a combined agone

CHEMICAL COMPOSITION TEST

The chemical analysis of sample was carried out at

SAIFCO cement industries

cement plant and following result was obtained.

Table 4.3 Chemical composition of Rice Husk Ash				
Constituents	Percentage			
SiO2	86.81			
A12O3	0.50			
Fe2O3	0.87			
CaO	1.04			
MgO	0.85			
Na2O	0.69			
K2O	3.16			
LOI	4.6			

CEMENT

Cement used in this project work is Ordinary Portland Cement of 53 Grade (KHYBER CEMENT) conforming to IS: 12269-2013 of specific gravity 3.15. The physical properties of the cement obtained on conducting appropriate tests and the requirements as per IS: 12269-2013 is given in Table 4.4.

Table 4.4 Physical properties of Ordinary Portland	
Comont	

	Cemeni	
Particulars	Test Results	Requirements of IS: 1489-1991
Specific Gravity	3.15	
Setting Time (Minutes):Initial	180 Min	30 Min
Final	280 min	600

AGGREGATES **Fine Aggregate**

Fine aggregate was purchased which satisfied the required properties of fine aggregate required for experimental work and the sand conforms to zone II as per the specifications of IS 383: 1970.

A. Specific gravity = 2.63

B. Fineness modulus = 2.587

COARSE AGGREGATE

Crushed granite of 20 mm maximum size has been used as coarse aggregate. The sieve analysis of combined aggregates confirms to the specifications of IS 383: 1970 for graded aggregates.

A. Specific gravity =2.67

SUPER PLASTICIZER

The most important chemical admixture is the super plasticizer, which is the High- Range Water-Reducing Admixture (HRWRA). There are four types of super plasticizers name sulphonated malanie-formaldehyde, sulphonated naphthalene formaldehyde, modified lignosulphonated and other types Super plasticizers are water reducers which are capable of reducing water content by about 30 percent. For this present investigation, a super plasticizer that is CONPLAST SP430 G8 has been used for obtaining workable concrete.

Sulphonated naphthalene formaldehyde polymer is a major component of the super plasticizer used here. It take place in neutralizing the surface charges on the cement particles and enhancing water tied up in the cement agglomerations and thereafter reducing the viscosity of the paste and concrete. It promotes dispersing of cement particles and reduces water requirements without affecting the workability, thus resulting high-strength concrete and lower permeability. Super plasticizers are linear polymers containing sulfonic acid groups or carboxylic groups attached to the polymer backbone at regular intervals.

CONPLAST SP430 G8

This chemical super plasticizing admixture manufactured by "FOSCROC Chemicals" used in this project. The main objective of using this super plasticizer is to produce high workability concrete requiring little or no vibration during placing. Conplast SP430 G8 is based on Sulphonated Naphthalene formaldehyde and obtained as a brown liquid instantly dispersible in water. Conplast SP430 G8 has specially formulated to give high water reductions up to 25% without loss of workability or to produce high quality concrete of reduced permeability.

PROPERTIES

Specific gravity: 1.265 – 1.280 at 27 ^oC

Chloride content: NIL

Air entrainment: Approximate 1% over control

WATER

Water is an essential constituent of concrete as it actively participate in the chemical reaction with cement. It is help to form the strength giving cement gel. The quality and quantity is very important and it should be taken very carefully. Quality of water affects the strength, it is necessary for experimental work to go into purity and quality of water. Water takes part in the chemical reactions with cement to form the hydration product, calcium- silicate-hydrate (C-S-H) gel. Some specification also accept water for making concrete if the pH value of water lies between 6 and 8 and the water is free from organic matter. Carbonates and bi-carbonates of sodium and potassium effect the setting time of cement. While sodium carbonate may cause quick setting time, the bi- carbonates may either accelerate or retard the setting. The other higher concentration of these salts will materially reduce the concrete strength.

PRODUCTION OF RICE HUSK ASH

The RHA produce from the burning of husk in boiler at controlled temperature that fulfils the physical characteristics and chemical composition of mineral admixtures. The pozzolanic behavior of RHA depends upon the silica crystallization phase, silica content and size and surface area of ash. The amount of carbon content in RHA should be smallest. If the carbon contain is more in RHA the strength of concrete will be less. RHA is produce by burning of rice husk at control temperature that has amorphous silica content and large surface area. Appropriate furnace and the good grinding method is necessary for combustion and grinding RHA to obtain the excellent quality of ash.

BURNING PROCESS OF RICE HUSK

The rice husk is burn into ferrocement furnace or sometimes in boilers to produce RHA at controlled temperature. In furnace air ducts are provide which play two role, one is supply air to husk in combustion process and other is act as passages for fire. Air ducts are controlling commotion temperature. Electric fans are attached to air ducts which control the combustion temperature. Air ducts also reduce the carbon content in RHA, if there are no air ducts the carbon content will be more in ash and the strength of concrete will be low. In the burning process of RHA the temperature of boiler or furnace is around 700-800° c for 24 hours. After the 24 hours the temperature is about 5° c. After the 48 hours the temperature of ash is about 25 c. At 700-800° c temperate the silica is remain in amorphous silica, above this temperature the amorphous silica is converted into crystalline silica which is not useful in concrete. The air is providing into air ducts at the rate of velocity 12 meter per second. After burning the physical appearance of rice husk ash is shown in figure 4.1.



GRINDING OF RICE HUSK ASH

Grinding of burnt RHA was done into a Los Angeles machine. Specification and numbers of rods, as shown in Table 4.5, were tried for grinding burnt rice husk ash in this study. About 5.0 kg of ash was placed into the Los Angeles machine for every grinding.

Internation

 Table 4.5 Specification of Rod Used In Grinding

 Burnt Rice Husk

DUMI RICE HUSK			
SPECIFICATION OF RODS			
NO. OF RODS 20			
LENGTH OF RODS	450 MM		
DIAMETER OF RODS	20 MM		

GRINDING PROCESS

The grinding process should be done in proper manner in the loss angeles abrasion machine. The finer pozzolanic ash is superior. Fineness of rice husk ash is necessary because it influence the rate of reaction and the rate of gain in concrete strength.

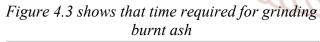
Other than influence the rate of reaction, fineness also influences water-cement ratio, shrinkage, creep. The finer RHA particles yield larger surface area and increases strength of concrete. Chemically reactive very fine RHA would fill empty columns in concrete in an optimum manner. The particles of RHA retained on 45 m sieve should not be more than 12.0%. Therefore, to get the required fineness, proper grinding of burnt ash is very important. In 90 min of grinding, fineness of 5 kg burnt husk obtained by combustion method met the standard requirements.

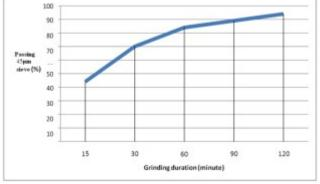


Research and Development

ISSN: 2456-6470

Figure 4.2 Los Angeles machine for grinding of RHA (Source-www.mltest.com)






Variation of fineness with grinding duration for rice husk ash obtained

MATERIAL PRODUCTION

The production of RHA was obtained by burning the rice husk in a ferrocement furnace. Only ash that lies within the middle third of the furnace taken for grinding as it was considered as quality ash. Figure 4.4 show the sequence of operation in producing finely ground RHA for the present investigation.






b).Dumping of rice husk



c). Ferrocement furnace



d). After burning in kiln



e). Los Angeles machine



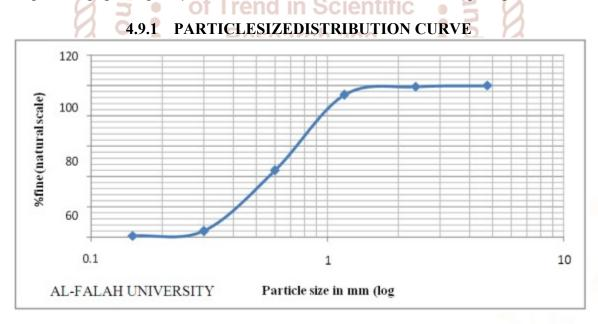
f). After grinding- RHA Figure 4.4 Production of rice husk ash (Sourcehttp://en.wikipedia.org

GRADATION OFSAND (ASPERIS: 383-1970)

Weight of sample taken is 1500g.

Table 4.6 Sieve analysi					
Sieve size	Weight	%wt.	Cumulative%	%finer	Remarks
	retained(gm)	retained	wt. retained		
4.75mm	3	0.2	0.2	99.8	Sand falls
2.36mm	11,0	0.733	0.933	99.067	in zone II
1.18mm	80.5	5.36	6.293	93.707	
600µ	747.5	49.8	56.09	43.91	
300µ	598	39.86	95.95	4.05	
150µ 🔰	50.5	ern3.36 ona	99.31	0.69	

As the percentage passing 600µ sieve is between 35 and 59, the sand belongs to gradation zone II



From the gradation curve we find D10=0.33Cc= D302/ (D10 x D60) =0.482/ (0.33 x 0.72) =2.02 Thus the sand is poorly graded sand.

FINENESS MODULUS

Fineness modulus is an empirical factor obtained by adding the cumulative percentages of aggregate retained on each of the standard sieves ranging from **BOOHO**.48 15D60=0n72 GividD60/tD30by0an2/0rB3tFary8 number 100. Hence F.M. = (0.2+0.933+6.293+56.09+

Hence F.M. = (0.2+0.933+0.293+30.09+95.95+99.31)/100=2.587

As F.M. lies between 2.2 and 2.6 the sand is fine sand.

SPECIFIC GRAVITY OF SAND

The test is done by pycnometer method. The observations taken at 110 c are as: Weight of empty

pycnometer W1 = 0.692 kg Weight of pycnometer + dry sample W2 =0.892 kg Weight of pycnometer + sample +water W3 =1.668 kg Weight of pycnometer + water W4 =1.544 kg Specific gravity is given by the following formula:

 $G = (W2 - W1) / \{(W2 - W1) - (W3 - W4)\}$ G = 0.2/(0.2 -0.124) G = 2.63

SPECIFIC GRAVITY OF COARSE AGGREGATE

The test is conducted by wire basket method at 110 c and the readings are presented as: Weight of oven dry sample W1 = 500 g

Weight of empty wire basket in water W2 =891g Weight of basket and sample in water W3 =578.5 g Specific gravity $G = W1 / \{W1 - (W2 - W3)\}$ $G = 500 / \{500-(891-578.5)\}$ G = 2.67

STANDARD CONSISTENCY TEST FOR CEMENT

Standard consistency of a cement paste is defined as the water content at which the paste will permit a vicat plunger having 10 mm dia and 50 mm length to penetrate to a depth of 33 - 35 mm from the top of the mould. The test is useful for finding out initial setting time, final setting time. The test is conducted using vicat"s apparatus. The observations obtained during the test are as shown in Table4.7. Weight of cement taken for each trial is 400g.

Trial no.	Water	Penetration(mm	
	content (%))	
1	25	15	
2	27	20	
3	29	32	
4	30	34	
5	31	35.5	

The standard consistency of the cement is obtained as 30%

INITIAL SETTING TIME OF CEMENT

Initial setting time of cement is regarded as the time elapsed between the moments that the water is added to the cement, to the time that the paste starts losing its plasticity.

In vicat"s apparatus, it is measured as the period elapsed between the time when water is added to the cement and the time at which the needle penetrates the test block to a depth equal to 33 - 35 mm from the top at water content of 0.85 times the standard consistency. The observations obtained at a temperature of 80 c are as: Weight of cement =400 g Weight of water =0.85 x 30/100 x 400 = 102 g. Time at which water is added to the cement 2:05 pm Time at which needle penetrates to a depth of 33-35 mm 5:45 pm. Initial setting time is obtained as 3 hr 40 min.

FINAL SETTING TIME OF CEMENT

The final setting time is the time elapsed between the moment the water is added to the cement, and the time when the paste has completely lost its plasticity and has attained sufficient firmness to resist certain definite pressure. In vicat"s apparatus, cement is considered finally set, when, upon, lowering the attachment gently cover the surface of the test block, the centre needle makes an impression, while the circular cutting edge of the attachment fails to do so, that is the needle does not pierce more than 0.5 mm. The observations obtained are as:

Time at which water is added to the cement 2:05 pm Time at which the circular edge fail to make an impression 7:25 pm Final setting time is obtained as 5 hr 20 min.

4.14 TRIAL MIX DESIGN

A trial mix has been designed for an assumed compaction factor of 0.80 as per IS 10262 -1982 for M40 grade. The trial mix is obtained as 1:0.865:2.59 for water cement ratio of 0.40.

4.14.1 COMPACTION FACTOR

Compaction factor is defined as the ratio of density achieved when concrete is allowed to fall through a standard height and the density of the same concrete fully compacted. The observations obtained during the test are: Weight of empty cylinder W1 =14 kg.

Weight of cylinder + partially compacted concrete W2 = 24.6 kg. Weight of cylinder + fully compacted concrete W3 = 27.5 kg.

C.F. = (W2 - W1) / (W3 - W1) C.F. = (24.6-14) / (27.5-14) C.F. = 0.785

DESIGN MIX: IS 10262-1982 FOR M40 GRADE OF CONCRETE

Characteristic strength required at 28 days =40 Mpa.

- Target mean strength = fck +1.65 x S = 40+1.65 x 5.6
 - = 49.24 Mpa. The w/c ratio is obtained as
- The w/c ratio is obtained as 0.40 from the IS 456-2000.
- For 20mm maximum size aggregate, sand conforming to grading zone II, w/c ratio of 0.35 and C.F. of 0.8, water content per cubic meter of concrete =180 kg and sand content as percentage of total aggregate by absolute volume = 25%.
- Adjustments to water and sand content.
- For C.F. of 0.785 no adjustment to water and no adjustment to sand.
- Actually we have to take mixing water as 180 litres/m3 as per IS 10262-1982 but If the saturation point of the super plasticizer is known, it is suggested that a water content of 153 litres / m3.
- For w/c ratio of 0.40 sand is adjusted by increment
 of 1% as (25+1)

=26% of total aggregate and no adjustment is made for sand.

• Final water content =153 kg/m3 and sand content of 26% of total aggregate.

- Cement content = 153/0.40 = 382.5 kg.
- > Entrapped air for maximum size of aggregate =2%.
- Aggregate content is obtained by using the formula.

	Grade of	Water	Cemen Fineaggre		Coarceag
	Concrete	(Kg)	t (Kg)	Gate(Kg)	Gregate
					$(\overline{K}G)$
	INCUM	153	382.5	482.46	1394.06
	M40	0.40	1	1.261	3.64

Table 4.8 Mix proportion of M40 grade of concrete

4.17 MIX PROPORTIONING OF RICE HUSK ASH (RHA) CONCRETE

In this method, five replacements of cement i.e., 5%, 7.5%, 10%, 12.5% and 15% with Rice husk ash (RHA) are done, whereas the total binder content remains the same. The mix proportions considered for each replacement by replacement method by RHA are presented in tables.

MIX PROPORTIONS OF RICE HUSK ASH CONCRETE FOR 5% REPLACEMENT							
GRADEOF	CEMENT	RICEH	FINEAGGRE	COARSEAGG	WATER	SUPER	
CONCRETE	IN 🦷	USK	GATEIN KGS	REGATEIN KGS	IN	PLASTICIZER	
	KGS	ASHIN			LTRS	IN	
		KGS	199NI - 2456	6470 0 0	a	LTRS	
M40	0.95	0.05	1.261	3.64	0.40	1	
INCUM	363.37	19.125	482.46	1394.06	153	3.63	

Table 4.8 Mix proportions of rice husk ash concrete for 5% replacement of cement

Table 4.9 Mix proportions of rice husk ash concrete for 7.5% replacement of cement

MIX PR	MIX PROPORTIONS OF RICE HUSK ASH CONCRETE FOR7.5% REPLACEMENT						
GRADEOF	CEMEN	RICE	FINEAGGRE	COARSEAG	WATE	SUPER	
CONCRETE	TIN	HUS K	GATEIN KGS	GREGATEI N KGS	RIN	PLASTICIZE	
	KGS	AS HIN		N 15	LTRS	RIN	
						LTRS	
M40	0.925	0.075	1.261	3.64	0.40	1	
INCUM	353.81	28.68	482.46	1394.06	153	3.53	

Table 4.10 Mix proportions of rice husk ash concrete for 10% replacement of cemen

MIX PROPORTIONS OF RICE HUSK ASH CONCRETE FOR10% REPLACEMENT							
GRADEOF	CEMENT	RICE	FINEAGGRE	COARSEAGG	WATER	SUPER	
CONCRETE	IN	HUSK	GATEIN KGS	REGATEIN KGS	IN	PLASTICIZER	
	KGS	ASH			LTRS	IN	
		INK GS				LTRS	
M40	0.90	0.10	1.261	3.64	0.40	1	
INCUM	344.25	38.25	482.46	1394.06	153	3.44	

1401	Tuble 4.11 Mix proportions of rice husk ash concrete for 12.578 replacement of cement							
MIX PROPORTIONS OF RICE HUSK ASH CONCRETE FOR12.5% REPLACEMENT								
GRADEOF	CEMENT	RICE	FINEAGGRE	COARSEAGG	WATER	SUPER		
CONCRETE	IN	HUSK	GATEIN KGS	REGATEIN KGS	IN	PLASTICIZER		
	KGS	ASH			LTRS	IN		
		INK GS				LTRS		
M40	0.875	0.125	1.261	3.64	0.40	1		
INCUM	334.68	47.81	482.46	1394.06	153	3.34		

Table 4.11 Mix proportions of rice husk ash concrete for 12.5% replacement of cement

Table 4.12 Mix proportions of rice husk ash concrete for 15% replacement of cement

MIX PF	MIX PROPORTIONS OF RICE HUSK ASH CONCRETE FOR 15% REPLACEMENT							
GRADEOF	CEMENT	RICE	FINEAGGRE	COARSEAGG	WATER	SUPER		
CONCRETE	IN	HUSK	GATEIN KGS	REGATEIN KGS	IN	PLASTICIZER		
	KGS	ASH	mm	m	LTRS	IN		
		INK GS	Jun	un		LTRS		
M40	0.85	0.15	1.261	3.64	0.40	1		
INCUM	325.125	57.37	482.46	1394.06	153	3.25		

4.17.1 MIXTURE PROPORTIONS OF RICE HUSK CONCRETE INVESTIGATED

Mixture	Cement	RHA	Water	Fine aggregate	Coarse	SP
	(kg/	(kg/m3)	(kg/m3)	(kg/	aggregate	(1% by the weight of
	m3)			m3)	(kg/m3)	cement)
0%	382.5	0	nf153 nat	482.46	1394.06	3.82
5% RHA	363.37	19.125	153	482.46	1394.06	3.63
7.5%RHA	353.81	28.68	01 ₁₅₃ en (482.46	1394.06	3.53
10%RHA	344.25	38.25	153 es	482.46	1394.06	3.44
12.5%	334.68	47.81	153	482.46	1394.06	3.34
RHA	2	0	Dev	elopment	e e l	2
15%RHA	325.125	57.37	153	482.46	1394.06	3.25
				0150 0170		

CASTING OF TEST SPECIMENS: (AS PER IS: 516-1959)

PREPARATION OF MATERIALS

All materials shall be brought to room temperature, preferably 27±3° C before start the results. The cement samples, on arrival at the laboratory, shall be carefully mixed dry either by hand or in an appropriate mixer in such a manner as to ensure the maximum possible blending and uniformity in the material, care is being taken. The cement shall then be stored in a dry place, preferably in air-tight metal containers. Samples of aggregates for each batch of concrete shall be of the desired grading and shall be in an air-dried condition. In general, the aggregate shall be separated into fine and coarse portion and recombined for each concrete batch in such a way as to produce the desired grading. IS sieve 480 shall be normally used for separating the fine and coarse fractions, but where special grading are being investigated, both fine and coarse aggregate shall be separated into different sizes.

PROPORTIONING

The proportions of the materials, including water, in concrete mixes used for determining the suitability of the materials available, shall be similar in all respects to those to be employed in the work. Where the proportions of the ingredients of the concrete as used on the site are to be specified by volume, they shall be calculated from the proportions by weight used in the test cubes and the unit weights of the materials.

WEIGHING

Weigh batching is the correct method of measuring the materials. For important concrete, invariably weigh batching should be adopted. Use of weight system in batching, facilitates accuracy, flexibility and simplicity.

MIXING CONCRETE

Thorough mixing of the materials is essential for the production of uniform concrete. The mixing should

ensure that the mass become homogeneous, uniform in colour and consistency. There are two methods adopting for mixing concrete one is hand mixing and other is machine mixing. In this study the mixing of materials is done by hand.

COMPACTION OF TEST SPECIMENS: (AS PER IS: 516-1959)

Compaction of concrete is the process adopted for expelling the entrapped air from the concrete. In the process of mixing, transporting and placing of concrete air is likely to get entrapped in the concrete. The lower the workability, higher is the amount of air entrapped. In other words, stiff concrete mix has high percentage of entrapped air and, therefore, would need higher compacting efforts than high workable mixes. Therefore, it is imperative that 100% compacting of concrete is one of the most important aim to be kept in mind in good concrete making practices.

COMPACTION BY VIBRATION

When compacting by vibration, each layer shall be vibrated by means of an electric or vibrator or by means of a suitable vibrating table until the specified condition is attained.

PLACING MOULDS ON THE VIBRATING TABLE This is the special case of formwork vibrator, where

This is the special case of formwork vibrator, where the vibrator is clamped to the table or table is mounted on springs which are vibrated transferring the vibration to the table. They are commonly used for vibrating concrete cubes. Any specimen kept on the table gets vibrated. This idea adopted mostly in laboratory and in the making small but precise prefabricated R.C.C members. The vibrating table is shown in figure 4.6.



Figure 4.6 Vibrating table

CURING OF TEST SPECIMENS: (AS PER IS: 516-1959)

The test specimens shall be stored on the site at a place free from vibration, under damp matting, sacks or other similar material for 24 hours $+ \frac{1}{2}$ hour from the time of adding the water to the other ingredients. The temperature of the place of storage shall be within the range of 22 to 32° C. After the period of 24 hours, they shall be marked for later classification, removed from the moulds and, unless required for testing within 24 hours, stored in clean water at a temperature of 24 to 30° C until they are transported to the testing laboratory. They shall be sent to the testing laboratory well packed in damp sand, damp sacks, or other suitable material so as to arrive there in a damp condition not less than 24 hours before the time of test. On arrival at the testing laboratory, the specimens shall be stored in water at a temperature of $27 \pm 2^{\circ}$ C until the time of test. Curing of test specimens are shown in figure 4.7.



Figure 4.7 Curing of specimens

TESTS AND RESULTS

The details of experimental investigations carried out on the test specimens to study the strength-related properties of concrete using Rice husk ash. The strength- related properties such as compressive strength, splitting tensile strength, and flexural strength were studied.

TESTS

CUBE COMPRESSIVE STRENGTH

For cube compression testing of concrete, 150mm cubes were used. All the cubes were tested in saturated condition, after wiping out the surface moisture. The tests were carried out after the specimen has been centered in the testing machine.

Loading was continued till the specimen fails and reading note down from the automatic universal

testing machine. The ultimate load divided by the cross sectional area of the specimen is equal to the ultimate cube compressive strength. The load on the specimen is shown in Figure 5.1. Pattern of typical compressive failure mode shape of cube specimen is shown in Figure 5.2.

fc = L/A

Where,

fc = compressive strength in Mpa L= load in Newton A=area of the specimen in mm



iron plates to avoid the direct load on the specimen is shown in Figure 5.3. Pattern of typical splitting tensile failure mode shapes of cylinder specimen is shown in Figure 5.4. The splitting tensile strength has been calculated using the following formula:

$ft = 2P/\pi DL$

Where ft = splitting tensile strength of the specimen in MPa P = maximum load in N applied to the specimen D = measured diameter of the specimen in mm, and L = measured length of the specimen in mm.



Figure 5.3 Splitting tensile strength of the cylindrical specimen in universal testing machine

Figure 5.1 Compressive strength of cube test in onal Journal universal testing machine



Figure 5.2 Failure of specimen

SPLITTING TENSILE STRENGTH

This is an indirect test to determine the tensile strength of cylindrical specimens. Splitting tensile strength tests were carried out on cylinder specimens of size 150 mm diameter and 300 mm length. To avoid the direct load on the specimen the cylindrical specimens were kept below the iron plates .The load was applied gradually till the specimens split and readings were noted. The test set up for the splitting tensile strength on the cylinder specimen, with the



Figure 5.4 Failure of specimen

FLEXURAL STRENGTH

Flexural strength tests were carried out on 100mm x 100 mm x 500 mm beam by subjecting the specimen to two-point loading to determine the flexural strength. The test set up for the flexural strength on the beam specimen with the necessary settings is shown in Figure 5.5. Pattern of typical flexural failure mode shape of beam specimen is shown in Figure 5.6.

atior

ch and

The flexural strength or modulus of rupture has been calculated using the following formula:

fr = PL/BD2

Where fr = flexural tensile strength of the specimen in MPa P = maximum load in N applied to the specimen L = length in mm of the span on which the specimen was supported B = measured width of the specimen in mm, and

D = measured depth of the specimen in mm at the point of failure



Figure 5.5 Flexural strength of the beam in testing machine



Figure 5.6 Failure of specimen

Develo 5.2 RESULTS AND DISCUSSION 5.2.1 CUBE COMPRESSIVE STRENGTH

The cube compressive strength results at the various ages such as 7, 28 days and at the replacement levels such as 0%, 5%, 7.5%, 10%, 12.5% and 15% of rice husk ash are presented in Table 5.1. The variations of compressive strength at 7 and 28 days with different percentage of RHA were plotted in the form of graphs as shown in Figures 5.7 and 5.8.

Table 5.1 Compressive strength results of different
age and different replacement level

RICEHUSKASH (%)	7days (Mpa)	28days (Mpa)
0	29.32	41.91
5	27.58	43.76
7.5	27.89	46.18
10	26.90	44.82
12.5	26.20	42.18
15	23.21	39.14

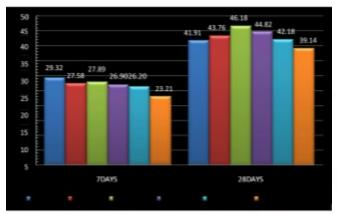


Figure 5.7 Influence of RHA on compressive strength

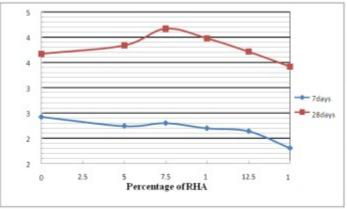


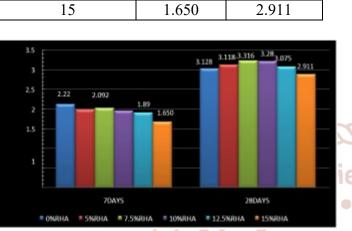
Figure 5.8 Graph on influence of RHA on nd compressive strength

From the test results it was observed that the maximum compressive strength is obtained for mixes with 7.5% RHA at age 28 days. For water-cement ratios at 28 days age the optimum replacement level of cement by RHA is 7.5%. At the age of 7 days of concrete the compressive strength of concrete is decrease and the maximum strength of concrete at 7 days is with 0% replacement of cement by RHA in concrete. where RHA content is exactly what is required for reacting with the calcium hydroxide present. This may be the reason as more and dense C-S-H gel acts as an impervious layer which prevents the water to enter through it and thereby arrests further hydration. Therefore excess RHA added beyond this limit decreases the strength of concrete.

SPLITTING TENSILE STRENGTH

The Splitting Tensile strength results at the various ages such as 7,28 days and at the replacement levels such as 0%, 5%, 7.5%, 10%, 12.5% and 15% of rice husk ash are presented in Table 5.4. The variations of splitting tensile strength at 7 and 28 days with different percentage of RHA were plotted in the form of graphs as shown in Figures 5.9 and 5.10.

RICEHUSKASH (%)	7days (Mpa)	28days (Mpa)
0	2.22	3.128
5	1.90	3.118
7.5	2.092	3.316
10	1.90	3.28
12.5	1.89	3.075
15	1.650	2.911





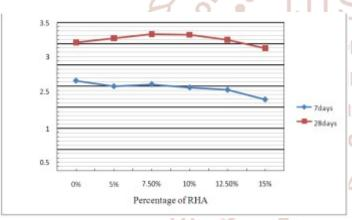


Figure 5.10 Graph on influence of RHA on split tensile strength

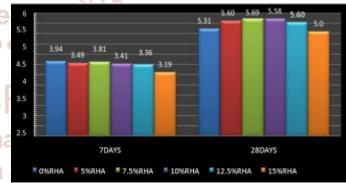
From the test results, it was observed that the maximum splitting tensile strength was obtained for mix with 7.5% replacement of cement by RHA at 28 days. It was also observed that the splitting tensile strength increases with the increase in RHA content up to 7.5% beyond that the strength decreases. At the age of 7 days of concrete the split tensile strength of concrete is decrease and the maximum split tensile strength of concrete at 7 days is without replacement of cement by RHA in concrete.

FLEXURAL STRENGTH

The Flexural strength results at the various ages such as 7,28 days and at the replacement levels such as 0%, 5%, 7.5%, 10%, 12.5% and 15% of rice husk ash are presented in Table 5.7. The variations in flexural

strength at the age of 7 days and 28 days with different percentage of RHA were plotted in Figures 5.11 and 5.12. The variations of Flexural tensile strength at 7 and 28 days with different percentage of RHA were plotted in the form of graphs as shown in Figures 5.11 and 5.12.

RICEHUSKASH	7days	28days
(%)	(Mpa)	(Mpa)
	3.94	5.31
5	3.49	5.60
7.5	3.81	5.69
10	3.41	5.58
12.5	3.36	5.60
15	3.19	5.09
AID		



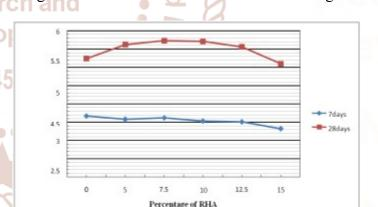


Figure 5.11 Influence of RHA on flexural strength

Figure 5.12 Graph on influence of RHA on Flexural strength

From the test results, it was observed that the maximum flexural strength was obtained for concrete mix with 7.5% replacement of cement by RHA at 28 days. It was also observed that the splitting tensile strength increases with the increase in RHA content up to 7.5% beyond that the strength decreases. At the age of 7 days of concrete the split tensile strength of concrete is decrease and the maximum split tensile strength of concrete at 7 days is without replacement of cement by RHA in concrete.

SETTING TIMES

The initial setting time and the final setting times are at the various replacement levels such as 0%, 5%, 7.5%, 10%, 12.5% and 15% of rice husk ash are presented in Table 5.12. The test from OPC paste has done in winter so the initial and final setting time is more than other pastes containing different percentage of replacement of cement by RHA. The initial and final setting time is increasing from 5%-12.5%replacement level of cement by RHA but the initial and final setting time is decreasing at 15%replacement level of cement by RHA.

Paste	Normal	Initial	Final
	consistency	setting	setting
	%	time min	time min
OPC	30	180	280
5% of RHA	27	95	180
7.5% of RHA	30	125	180
10% of RHA	33 🖌	120	250
12.5% of	35 💋	140	245
RHA	R	4	
15% of RHA	32.5	95	200



Figure 5.13 Vicat apparatus for testing of setting times of paste

International Journal

COST ANALYSIS FOR 1 M3 OF CONCRETE

	Q						
	CEMENT	FINEAG	COARSEA	S.P	TOTAL		
		GREGATE	GGREGATE	(1%)	PRICE		
QUANTITY	382.5	482.46	1394.06	3.82	5783.47		
PRICE RS.	3313	596.87	1720.40	152.2	INRRUP EES		

Table 5.3 WITH RHA									
	RHA	CEMEN	FINE	COARSE	S.P	TOTAL			
	7.5%	Т 92.5%	AGGREGATE	AGGREGATE	(1.25%)	PRICE			
QUANTITY	28.687	353.81	482.46	1394.06	4.245	5362.02			
PRICE RS.	0	3002	590.12	1600.10	169.8	INRRUP EES			

PRICE FOR 1 M3 WITHOUT RHA =5783.47 RUPEES PRICE FOR 1 M3 WITH RHA =5362.02. RUPEES TOTAL SAVING= 421.45 RUPEES (7.287%)

CONCLUSION EXPERIMENTAL INVESTIGATIONS ON STRENGTH

CUBE COMPRESSIVE STRENGTH

At the age of 7 days the compressive strength of concrete mixes containing rice husk ash was less than that of mixes without rice husk ash. But at the age of 28 days the compressive strength of concrete mixes containing rice husk ash was more than that of mixes without rice husk ash. This indicates that addition of rice husk ask as partial replacement to cement causes an increase in strength at the age of 28 days of curing. Thus rice husk ash act as pozzolanic material. Hence the compressive strength of concrete increases as the percentage of those mineral admixtures increases. The 7 days compressive strength of the concrete mixes containing rice husk ash slightly decreases. Cement replacement level of 7.5% by rice husk ash in concrete mixes was found to be the optimum level to obtain maximum compression strength at the age of 28 days at w/c ratio 0.40. At the age of 28 days compressive strength of rice husk ash concrete increase. This indicates that addition of rice husk ash as the partial replacement of cement causes increase strength.

SPLITTING TENSILE STRENGTH

The optimum replacement of cement by rice husk ash for rice husk ash concrete was found to be 7.5 percent respectively for achieving maximum splitting tensile strength at the age of 28 days at w/c ratio 0.40. The tensile strength increases along with increase in compressive strength at the age of 28 days.

FLEXURAL STRENGTH

The optimum replacement of cement by rice husk ash for rice husk ash concrete was found to be 7.5 percent for achieving maximum value of flexural strength at the age of 28 days at w/c ratio 0.40. The flexural strength increases along with increase in compressive CODES strength. Resear

EXPERIMENTAL **INVESTIGATIONS** - ON SETTING TIMES

In the present investigation the setting times of cement pastes, with partial replacement of cement by rice husk ash varying from 0% to 15%, are in the range conforming to IS 12269. The setting times of cement paste slightly increases with 5% to 12.5% replacement of cement by rice husk ash. There will be no adverse effect on the cement paste containing rice husk ash in cement. The rice husk ash can be used as cementitious material in concrete as it barely affects the initial and the final setting times of cement paste, and the results remain in range specified in IS code 12269.

COST

In this thesis the replacing of cement by rice husk (RHA) about 7.5 %, the overall cost of the work is decreased by 7.287%. It is the excellent opportunity to make the concrete at low price and the cost of construction will be low.

6.3.1 **ENVIRONMENTAL IMPLICATIONS OF USING RHA**

The production and use of RHA in India should be considerably increased given the fact that RHA contributes significantly to a green building. It not only reduces the consumption of cement due to blending but also solves the waste disposal problem.

FUTURE SCOPE

The following are the suggestions for future work

1. This experimental work focused only a particular type of cement replacement materials. Hence, investigations can be made on different types of cement replacement materials (Blast furnace slag, silica fume, fly ash and metakaoline) to study the strength and durability- related properties.

Studies could be conducted for other properties 2. such as creep, shrinkage, carbonation resistance, microstructure etc.

3. Investigations may be carried out for pre-stressed concrete.

The effect of rice husk ash addition in high 4. strength concrete exposed to high temperature should be investigated.

1. IS 383-1970 Specification for Coarse and Fine Aggregates from Natural Sources for Concrete.

 IS:
 IS: IS: 456-2000 Plain and Reinforced Concrete.

- 9103-1999 Concrete Admixtures Specification.
- 4. IS: 516-1959 Methods of Tests for Strength of Concrete.
 - 5. IS: 9399-1979 Specification For Apparatus For Flexural Testing Of Concrete.
 - 6. IS: 10086-1982 Specification For Moulds For Use In Tests Of CementAnd Concrete.
 - 7. IS: 12269: 2013 Ordinary Portland Cement- 53 Grade-Specifications.
 - 8. IS: 10262-1982 Recommended Guideline For Concrete Mix Design.
 - 9. BS 1881: Part 122: 1983 Method for determination of water absorption.

REFERENCES

- 1. Chai Jaturapitakkul1 and Boonmark Roongreung: Cementing Material from Calcium Carbide Residue-Rice Husk Ash.(2003)
- Rodrı'guez 2. Gemma de Sensale: Strength development of concrete with ricehusk ash.(2005)

- 3. Deepa G. Nair, K.S. Jagadish, Alex Fraaij: Reactive pozzolanas from rice husk ash: An alternative to cement for rural housing.(2006)
- 4. Gemma Rodríguez de Sensale: Effect of rice-husk ash on durability of cementitious materials.(2010)
- 5. V. Ramasamy: Compressive Strength and Durability Properties of Rice Husk Ash Concrete.(2011)
- 6. Hwang Chao-Lung , Bui Le Anh-Tuan, Chen Chun-Tsun: Effect of rice husk ash on the strength and durability characteristics of concrete.(2011)
- 7. Rahmat Madandoust , Malek Mohammad Ranjbar, Hamed Ahmadi Moghadamb, Seyed Yasin Mousavi: Mechanical properties and

durability assessment of rice husk ash concrete.(2011)

- 8. M.F.M. Zain, M.N. Islam, F. Mahmud, M. Jamil: Production of rice husk ash for use in concrete as a supplementary cementitious material.(2011)
- 9. R.N. Krishna: Rice husk ash an ideal admixture for concrete in aggressive environments.(2012)
- 10. S. BAHRI, H. B. MAHMUD: Rice Husk Ash An Alternative Material to Silica Fume for Production of 100 MPa Mortar. (2013)
- 11. Ha Thanh Le, Sang Thanh Nguyen, and Horst-Michael Ludwig: A Study on High Performance Fine-Grained Concrete Containing Rice Husk Ash.(2014)

