



International Open Access Journal

ISSN No: 2456 - 6470 | www.ijtsrd.com | Volume - 2 | Issue – 4

A Review on Face Detection Techniques

Ms. A. N. Hire, Prof. Dr. M. P. Satone

Department of Electronic And Telecommunication K. K. Wagh Institute of Engineering Education and Research Nashik, Maharashtra, India

ABSTRACT

From the last two decades, face recognition is playing an important and vital role especially in the field of commercial, banking, social and law enforcement area. It is an interesting application of pattern recognition and hence received significant attention. The complete process of face recognition covers in three stages, face detection, feature extraction and recognition. Various techniques are then needed for these three stages. Also these techniques vary from various other surrounding factors such as face orientation, expression, lighting and background. This paper presents the complete study and review of various techniques used in face detection and feature extraction staged under different conditions.

Keywords: Face Recognition, Face Detection methods, Feature Extraction techniques

I. INTRODUCTION

Face recognition is a challenging and interesting research topic in the field of pattern recognition which has been found a widely used in many applications such as verification of credit card, security access control, and human computer interface. Thus many face recognition algorithms have been proposed and survey in this area can be found in [2] [3] [4]. There are two central issues of an automatic face recognition system; they are (a) feature selection of representation of face. (b) Classification of new face image based on the chosen feature representation. Also in a face recognition environment, the result of feature selection may be affected by some variations in the face images, such as lighting, expression and pose.

(A) Why use face recognition?

The traditional authentication methods of persons identity include passwords, PINs, smart cards, plastic cards, token, keys and so forth. These could be hard to remember or retain and passwords can be stolen or guessed, tokens and keys can be misplaced and forgotten. However an individuals biological trait cannot be misplaced, forgotten, stolen or forged. Biometric-based technologies include identification based on physiological characteristics (such as face, fingerprints, finger geometry, hand geometry, hand veins, palm, iris, retina, ear and voice) and behavioral traits (such as gait, signature and keystroke dynamics) [1]. Face recognition appears to offer several advantages over other biometric methods. Face recognition can be done passively without any explicit action or participation on the part of the user since face images can be acquired from a distance by a camera. This is particularly beneficial for security and surveillance purposes. Furthermore, data acquisition in general is fraught with problems for other biometrics: techniques that rely on hands and fingers can be rendered useless if the epidermis tissue is damaged in some way (i.e., bruised or cracked). Iris and retina identification require expensive equipment and are much too sensitive to any body motion. Voice recognition is susceptible to background noises in public places and auditory fluctuations on a phone line or tape recording. Signatures can be modified or forged. However, facial images can be easily obtained with a couple of inexpensive fixed cameras. Face recognition is totally non-intrusive and does not carry any such health risks [5].

(B)Applications of face recognition

Face recognition is basically used for two primary authenticity modes: Verification: Generally described as one to one matching system because the system tries to match the image presented the individual against a specific image already on file. Identification: It checks the image presented against all others already in the database. Identification systems are described as a 1-to-n matching system, where n is the total number of images in the database. There are numerous application areas in which face recognition can be exploited for these two purposes, a few of which are outlined below. Security (access control to buildings, airports/seaports, ATM machines and border checkpoints [12, 13]; computer/ network security [14]; email authentication on multimedia workstations).

- 1) Surveillance: A large number of CCTVs can be monitored to look for known criminals, drug offenders, etc. and authorities can be notified when one is located.
- 2) General identity verification: Electoral registration, banking, electronic commerce, identifying newborns, national
- 3) Ds, passports, drivers licenses, employee IDs.
- 4) Criminal justice systems: mug-shot/booking post-event analysis, forensics
- Image database investigations: Searching image databases of licensed drivers, benefit recipients, missing children, immigrants and police bookings [5].
- 6) Smart Card applications: In lieu of maintaining a database of facial images, the face-print can be stored in a smart card, bar code or magnetic stripe, authentication of which is performed by matching the live image and the stored template [7].
- 7) Multi-media environments with adaptive human computer interfaces.
- 8) Video indexing (labeling faces in video) [10, 11]

(c) 3-stages of face recognition Face recognition technology is a combination of various other technologies and their features and characteristics makes face recognition a better performer depending upon the application. Face recognition works under three phases- Detection, Extraction and Recognition. An explanation of each phase of face recognition is given in the next sections.

II.REVIEW OF LITERATURE

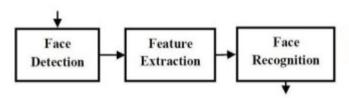
Tremendous success being achieved in the fields of face detection and face recognition, active computing has received substantial attention among the researchers in the domain of computer vision. Signals, which can be used for act recognition, include facial expression, paralinguistic features of speech, body language, physiological signals (e.g. Electromyogram (EMG), Electrocardiogram (ECG), Electrooculogram (EOG), Electroencephalography (EEG), Functional Magnetic Resonance Imaging (fMRI) etc.). A review of signals and methods for active computing is reported in [1]

Most of the research on facial expression analysis is based on detection of basic emotions [2]: anger, fear, disgust, happiness, sadness, and surprise. A number of novel methodologies for facial expression recognition have been proposed over the last decade. Active expression analysis hugely depends upon the accurate representation of facial features.

facial points is even more challenging than expression recognition itself. Therefore, most of the existing algorithms are based on geometric and appearance based features. The models based on geometric features track the shape and size of the face and facial components such as eyes, lip corners, eyebrows etc., and categorize the expressions based on relative position of these facial components.

Some researchers (e.g., [5], [6], [7], [8]) used shape models based on a set of characteristic points on the face to classify the expressions. However, these methods usually require very accurate and reliable detection as well as tracking of the facial landmarks which are difficult to achieve in many practical situations. Moreover, the distance between facial landmarks vary from person to person, thereby making the person independent expression recognition system less reliable. Facial expressions involve change in local texture.

Input Image



Identification/verification

Fig. 1. Three main phases of face recognition problem

III. FACE DETECTION AND ITS VARIOUS METHODS

It is a fundamental part of the face recognition system because it has ability to focus computational resources on the part of an image containing face. Face detection involves the separation of image into two parts; one containing the face and the other containing the background. It is difficult because although commonalities exist between faces, they can vary considerably in terms of age, skin color and facial expression[6].Hjemal and Low [8] divides the face detection techniques into two categories named feature based techniques and image based techniques.

(A) Feature based techniques:

The feature based approaches use the facial features to their detection process. Hjemal and Low [8] further divide this technique into three categories: low level analysis, feature analysis and active shape model.

- 1) Low level analysis: It deals with the segmentation of visual features by using the properties of pixels, gray scale level, and motion information. In [9], implemented an edge representation method for detecting the facial features in line drawings by detecting the changes in pixel properties. In [15], developed this further to detect human head outline. The edge based techniques rely upon the labeled edges which are matched to a face model for verification. Generally eyebrows, pupils and lips appear darker than surrounding regions, and thus extraction algorithms can search for local minima. In contrast, local maxima can be used to indicate the bright facial spots such as nose tips [6]. Detection is then performed using low-level gray-scale thresh holding.
- 2) Feature analysis: It uses additional knowledge about the face and removes the ambiguity produces by low level analysis. The first involves sequential feature searching strategies based on the relative positioning of individual facial features [6]. Initially prominent facial features are determined which allows less prominent features to be hypothesized.
- 3) Active shape models: These are used to define the actual physical and higher-level appearance of features. These models are developed by Tim Cootes and Chris Taylor in 1995. These models are released near to a feature, such that they interact with the local image, deforming to take the shape of the feature [8]. ASM are models of the shapes of objects which iteratively deform to fit to an example of the object in a new image. It

works in following two steps: Look in the image around each point for a better position for that point, update the model parameters to best match to these new found positions.

IV. FEATURE EXTRACTION AND ITS VARIOUS TECHNIQUES

Face recognition is an evolving area, changing and improv-ing constantly. This section gives the overview of various approaches and techniques along with their advantages and disadvantages. Different approaches of face recognition can be categorized in three main groups such as holistic approach, featurebased approach, and hybrid approach [2]

(A) Geometry based Technique

In this technique feature are extracted using the size and the relative position of important components of images. In this technique under the first method firstly the direction and edges of important component is detected and then building feature vectors from these edges and direction. Canny filter and gradient analysis usually applied in this direction. Second, methods are based on the grayscales difference of unimportant components and important components, by using feature blocks, set of Haar-like feature block in Adaboost method [20] to change the grayscales distribution into the feature. In LBP [21] method, every face image divides into blocks and each block has its corresponding central pixel. Then this method examine its neighbor pixels, based on the grayscales value of central pixel it changes neighbor to 0 or 1. After that a histograms is build for every region and then these histograms are combined to a feature vector for the face image. Technique proposed by Kanade [22], also comes under this[28].

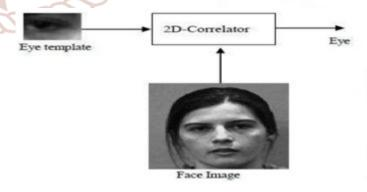


Fig. 2. Geometric representation of a person

(B) Template Based Technique:

This technique extracts facial feature using appropriate energy function. Methods have been proposed by Yuille et al. [23], detecting and parameter value is used. In the Template based first an eye template is used to detect the eye from image. Then a correlation is found out between the eye templates with various overlapping regions of the face image. Eye region have a maximum correlation with the template [28].describing features of faces using deformable templates. In deformable templates the feature of interest, an eye for example, is described by a Parameterized template. These parameterized templates enable a priori knowledge about the expected shape of the features to guide the detection process [23]. An energy function is defined to links peaks, edges, and valleys in the image intensity with corresponding properties of the template. After that the template matching is done with the image, thereby deforming itself to find the best fit. For the descriptor purpose final

(C) Appearance Based Approach:

This approach process the image as two nal Journal dimensional patterns. The concept of feature in this approach is different from simple facial features such as eyes and mouth. Any extracted characteristic from the image is referred to a feature. This method group found best performer in facial feature extraction because it keep the important infor-mation of image and reject the redundant information. Method such as principal component analysis (PCA) and independent component analysis are used to extract the feature vector. The main purpose of PCA is to reduce the large dimensionality of observed variable to the smaller intrinsic dimensionality of independent variable without losing much information [25].

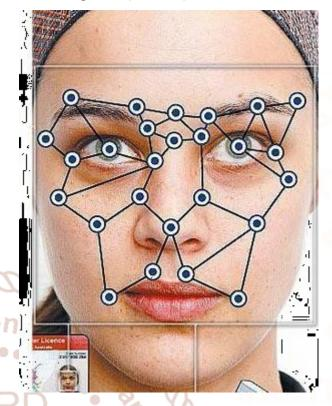


Fig. 3. An example of Template based face recognition

It has been observed that many natural signals, including speech, natural images, are better described as linear combinations of sources with super-Gaussian distributions. In that case, ICA method better than PCA method because: I) ICA provides a better probabilistic model of the data. II) It uniquely identifies the mixing matrix. III) It finds an unnecessary orthogonal basic which may reconstruct the data better than PCA in the presence of noise such as variations lighting and expressions of face. IV) It is sensitive to high order statistics in the data, not just the covariance matrix [26] [28].

(D) Color Based Method:

With the help of different color models like RGB skin region is detected [29]. The image obtained after applying skin color statistics is subjected to binarization. Firstly it is transformed to gray-scale image and then to a binary image by applying suitable threshold. All this is done to eliminate the color and saturation values and consider only the luminance part. After this luminance part is transformed to binary image with some threshold because the features for face are darker than the background colors. After thresholding noise is removed by applying some opening and closing operation. Then eyes, ears, nose facial features can be extracted from the binary image by considering the threshold for

areas which are darker in the mouth than a given threshold. After getting the triangle, it is easy to get the coordinates of the four corner points that form the potential facial region [27][28].

above described techniques. And their comparison can be concluded as:

Table 1: comparison between various feature extraction Techniques

The state of the		Techniq	Metho	No. of	Advant	Limitati
Aller Aller	1	ue	ds	featur	ages	on
	-			e		
		Geometry	Gabor	Eyes,	Small	Large no.
	1 - t	based	wavelet	mouth	data	Of
	1		method	and	base,	features
	6			nose	recogniti	are used
					on rate	
	-	\sim			95%	
	77	JUL	5			
	- 7	Template	Deform	Eyes,	Recogni	complexi
		based	able	mouth,	tin	ty
		C.	templat	nose	rate100	descriptio
			e	and	%,simpl	n b/w
			. 0	eyebro	e	template
	- SF	20		w	manner	and
				2 V		images
and the second s	a na	al Jour	nal 💄	2 Y		has long
				~ Y	4	time
		Colorent	Color	Eyes	Small	Performa
	ł	based	based 🧶	and	database	nce is
		ii aliu	feature	mouth	with	Limited
	1 op	oment	extracti	00	simple	due to
	*		on	2 2	manner	diversity
	100	6 6470		50		Of
VI TA TOTA	. 240	0-04/0	·	R		backgrou
V. CONCLUSION			DCL	5	0 11	nd
This paper discussed various face detection	ana	Appearan	PCA,	Eyes	Small	-need
feature extraction techniques in face recognition. H		ce	ICA,	and	no. of	good
are the integral and important part of face recogni		based	LDA	mouth	features	quality
because face classification is totally dependent		approach	5		recogniti	image
these two. Template based methods are easy		es			on rate	-large
implement but not represent global face struct				1.0	98%	database
While color segmentation based methods used c	olor					require

Τ fe a b tł iı While color segmentation based methods used color model for skin detection with morphology operation to detect features. So different color model and illumination variation these factors can affect performance. Appearance based methods represent optimal feature points which can represent global face structure. Geometry based methods such as Gabor wavelet transform face feature extraction provide stable and scale invariant features.

After studying all the techniques of feature extractions, we can now conclude the features, characterstics, advantages and disadvantages of the

REFERENCES

- A. K. Jain, R. Bolle, and S. Pankanti, "Biometrics: Personal Identification in Networked Security," A. K. Jain, R. Bolle, and S. Pankanti, Eds.: Kluwer Academic Publishers, 1999.
- W. Zhao, R. Chellappa, A. Rosenfeld and P. J. Phillips, Face Recognition: A Literature Survey, ACM Computing Surveys, vol. 35, No. 4, 2003, pp.399 - 458
- Ashok Samal and Prasana A.Iyengar, Automatic recognition and analysis of human faces and facial expressions: A survey, Pattern Recognition, vol. 25, 1992, pp.65-77.
- R. Chellappa, C.L. Wilson, and S. Sirohey, Human and machine recogni-tion of faces: A survey, Proceedings of the IEEE, vol. 83, 1995, pp.705-740.
- 5) Rabia Jafri and Hamid R. Arabnia, A Survey of Face Recognition Techniques, Journal of 16 Information Processing Systems, Vol.5, No.2, June 2009
- 6) Phil Brimblecombe, Face detection using neural networks.
- 7) P. J. Phillips, H. Moon, P. J. Rauss, and S. A. Rizvi, "The FERET Evaluation Method-ology for Face Recognition Algorithms," IEEE Transactions on Pattern Analysis and Machine Intelligence, Vol.22,pp.1090-1104, 2000.
 17) L. Wiskott and C. von faces by dynamic link 4, pp. 514- 518, 1996
 18) H.D. Ellis, Introduprocessing: Ten quest
- 8) Erik Hjelmas, Boon Kee Low, Face Detection: A Survey, Computer Vision and Image Understanding, 83, 236-274 April 2001.
- Toshiyuki Sakai, M. Nagao, Takeo Kanade, Computer analysis and classification of photographs of human face, First USA Japan Computer Conference, 1972.
- 10) E. Acosta, L. Torres, A. Albiol, and E. J. Delp, "An automatic face detection and recognition system for video indexing applications," in Proceedings of the IEEE International Conference on Acoustics, Speech and Signal Processing, Vol.4. Orlando, Florida, 2002, pp.3644-3647.
- 11) J.-H. Lee and W.-Y. Kim, "Video Summarization and Retrieval System Using Face Recognition and MPEG-7 Descriptors," in Image and Video Retrieval, Vol.3115, Lecture Notes in Computer Science: Springer Berlin Heidelberg, 2004, pp.179-188.

- 12) K. Kim, "Intelligent Immigration Control System by Using Passport Recognition and Face Verification," in International Symposium on Neu-ral Networks. Chongqing, China, 2005, pp.147-156.
- 13) J. N. K. Liu, M. Wang, and B. Feng, "iBotGuard: an Internet-based intelligent robot security system using invariant face recognition against intruder," IEEE Transactions on Systems Man And Cybernetics Part C-Applications And Reviews, Vol.35, pp.97-105, 2005.
- 14) H. Moon, "Biometrics Person Authentication Using Projection-Based Face Recognition System in Verification Scenario," in International Conference on Bioinformatics and its Applications. Hong Kong, China, 2004, pp.207-213.
- 15) Craw, I., Ellis, H. and Lishman, Automatic extraction of face fea-ture.Pattern Recog. Lett. 183-187 1987.
- 16) Rajkiran Kaur, Rachna Rajput, Face recognition and its various tech-niques: a review, International Journal of Science, Engineering and Technology Research (IJSETR) Volume 2, Issue 3, March 2013.
- 17) L. Wiskott and C. von der Malsburg, Recognizing faces by dynamic link matching, Neuroimage, vol. 4, pp. 514- 518, 1996
- 18) H.D. Ellis, Introduction to aspects of face processing: Ten questions in need of answers, in Aspects of Face Processing, H. D. Ellis, M. Jeeves, F. Newcombe, and A. Young Eds. Dordrecht: Nijhoff, 1986, pp.3-13.
- 19) Sanjeev Dhawan, Himanshu, A review of Face Recognition, IJREAS Volume 2, Issue 2 (February 2012) ISSN: 2249-3905
- 20) M. Jones and P. Viola, Face Recognition Using Boosted Local Features, IEEE International Conference on Computer Vision,2003.
- 21) Shu Liao, Wei Fan, Albert C. S. Chung and Dit-Yan Yeung, Facial Expression Recognition Using Advanced Local Binary Patterns, Tsallis Entropies Erik Hjelmas, Boon Kee Low, Face Detection: A Survey, Computer Vision and Image Understanding, 83, 236-274 April 2001.
- 22) M. Nixon, Eye spacing measurement for facial recognition, Proceedings of the Society of Photo-Optical Instrument Engineers, SPIE, 575(37):279 285, August 1985.

- 23) Yuille, A. L., Cohen, D. S., and Hallinan, P. W., "Feature extraction from faces using deformable templates", Proc. of CVPR, (1989).
- 24) N. Bhoi, M. N. Mohanty, Template Matching based Eye Detection in Facial Image, International Journal of Computer Applications (0975 8887) Volume 12 No.5, December 2010
- 25) M. Turk and A. Pentland. Eigenfaces for recognition Journal of Cog-nitive Neuroscience, 3(1):7186, 1991
- 26) J. Lim, Y. Kim J. Paik Comparative Analysis of Wavelet- Based Scale-Invariant Feature Extraction Using Different Wavelet Bases International Journal of Signal Processing, Image Processing and Pattern Recognition Vol. 2, No. 4, December, 2009.

.

•

- 27) S. K. Singh, D. S. Chauhan, M. Vatsa, R. Singh, A Robust Skin Color Based Face Detection Algorithm, Tamkang Journal of Science and Engineering, Vol. 6, No. 4, pp. 227-234 (2003).
- 28) Sanjeev Dhawan, himanshu Dogra, Feature Extraction Techniques for Face Recognition, International Journal of Engineering, Business and Enterprise Applications (IJEBEA), 2012.
- 29) V.Vezhnevets, V.Sazonov ,A. Andreeva , A Survey on Pixel- Based Skin Color Detection Techniques, Graphics and Media Laboratory, Moscow State University, Moscow, Russia.
- 30) Vladimir Vezhnevets, Vassili Sazonov, Alla Andreeva., A Survey on Pixel-Based Skin Color DetectionTechniques.

• IJTSRD International Journal of Trend in Scientific Research and Development

SSN: 2456-6470